

ETA-Danmark A/S Göteborg Plads 1 DK-2150 Nordhavn Tel. +45 72 24 59 00 Internet www.etadanmark.dk Authorised and notified according to Article 29 of the Regulation (EU) No 305/2011 of the European Parliament and of the Council of 9 March 2011



European Technical Assessment ETA-22/0061 of 2023/03/22

I General Part

Technical Assessment Body issuing the ETA and designated according to Article 66 of the Regulation (EU) No 305/2011: ETA-Danmark A/S

Trade name of the construction product:

ArmaProtect EFC1 / EFC2

Product family to which the above construction product belongs:

Fire stopping product – penetration seals.

Manufacturer: Armacell GmbH

Robert-Bosch-Strasse 10

DE-48153 Münster Tel.: +49 251 76030

Internet: <u>www.armacell.com</u>

Manufacturing plant: Armacell GmbH

Manufacturing Plant 10

This European Technical Assessment contains:

52 pages including 4 annexes which form an

integral part of the document

This European Technical Assessment is issued in accordance with Regulation (EU) No 305/2011, based on: European Assessment Document (EAD) No. 350454-00-1104 Fire Stopping and fire sealing

products - Penetration seals

This version replaces:

The ETA with the same number issued on 2022-

03-27

Translations of this European Technical Assessment in other languages shall fully correspond to the original issued document and should be identified as such.

Communication of this European Technical Assessment, including transmission by electronic means, shall be in full (excepted the confidential Annex(es) referred to above). However, partial reproduction may be made, with the written consent of the issuing Technical Assessment Body. Any partial reproduction must be identified as such.

II SPECIFIC PART OF THE EUROPEAN TECHNICAL ASSESSMENT

1 Technical description of product

ArmaProtect EFC1 / EFC2 is a product to be used as pipe penetration seal based on the pipe collar ArmaProtect EFC1 / EFC2 in combination with gap fillers and insulations(additional components).

Components of pipe collar ArmaProtect EFC1 / EFC2	Characteristics
ArmaProtect EFC1	Flexible intumescent strip (provided with a self- adhesive device) with a nominal thickness of 2,0 mm and a width of 40 mm
ArmaProtect EFC2	Flexible intumescent strip (provided with a self- adhesive device) with a nominal thickness of 2,0 mm and a width of 40 mm
Metal Strap	Metal strap according to Annex B of the ETA made of sheet steel (alloy 1.4016 according to EN 10088-2) with a width of 42,5 mm for fixing of
Metal Hook	Metal hook according to Annex B of the ETA made of sheet steel (alloy 1.4016 according to EN 10088-2) for fixing the Metal Straps to the separating element

Gap (additional components)	fillers	Characteristics
Gap Filler		Non-combustible material with classification A1 or A2-s1,d0 according to EN 13501-1 which is dimensionally stable as e.g. mortar, cement or gypsum joint filler

Insulation (additional components)	Characteristics
AF/ArmaFlex	Closed cell, flexible elastomeric foam (FEF) insulation in form of (slotted) tubes (can be provided with a self-adhesive device) with classification BL-s3,d0 - including "ArmaFlex 520" - according to EN 13501-1 from manufacturer "Armacell GmbH"
AF/ArmaFlex Band selbstklebend (AF/ArmaFlex adhesive tape)	Closed cell, flexible elastomeric foam (FEF) insulation in form of tapes with a self-adhesive device with classification B-s3,d0 according to EN 13501-1 from manufacturer "Armacell GmbH"
SH/ArmaFlex	Closed cell, flexible elastomeric foam (FEF) insulation in form of (slotted) tubes (can be provided with a self-adhesive device) with classification BL-s3,d0 - including "ArmaFlex 520" - according to EN 13501-1 from manufacturer "Armacell GmbH"
SH/ArmaFlex Band selbstklebend (SH/ArmaFlex self- adhesive tape)	Closed cell, flexible elastomeric foam (FEF) insulation in form of tapes with a self-adhesive device with classification B-s3,d0 according to EN 13501-1 from manufacturer "Armacell GmbH"
ArmaFlex 520	Polychlorene-based adhesive, free from aromatic compounds (special adhesive for processing of all flexible ArmaFlex insulating material - except "HT/ArmaFlex") from manufacturer "Armacell GmbH"
Polyethylene sound insulation	Closed cell, flexible polyethylene foam insulation in form of tubes (can be faced with an inside and outside PE-foil) with a thickness of up to 4 mm, a density of 30 kg/m³ to 40 kg/m3 and classification fa according to EN 13501-1 (e.g. THERMACOMPACT TFTM from manufacturer "thermaflex®")

2 Specification of the intended use in accordance with the applicable European Assessment Document (hereinafter EAD)

ArmaProtect EFC1 / EFC2 is intended to be used as a pipe penetration seal to temporarily or permanently reinstate the fire resistance performance of flexible wall constructions, rigid wall constructions and rigid floor constructions where they have been provided with apertures which are penetrated by various metal pipes and plastic pipes.

ArmaProtect EFC1 / EFC2 can only be installed in the types of separating elements as specified in annex A.0. ArmaProtect EFC1 / EFC2 is intended for use at temperatures below O °C and with exposure to UV, but with no exposure to rain, and can therefore - according to EAD 350454-00-1104 clause 2.2.9.3.1 - be categorized as Type Y1. Since the requirements for Type Y1 are met, also the requirements for Type Y2, Z1 and Z2 are fulfilled.

Although a penetration seal is intended for indoor applications only, the construction process may result in it being subjected to more exposed conditions for a period before the building envelope is closed. For this case provisions shall be made to protect temporarily exposed penetration seals according to the ETA-holder's installation instructions.

The provisions made in this European Technical Assessment are based on an assumed intended working life of the ArmaProtect EFC1 / EFC2 of 10 years, provided the manufacturers conditions for the packaging, transport, storage, installation, use, maintenance and repair are met.

The indications given on the working life cannot be interpreted as a guarantee given by the producer or Assessment Body but are to be regarded only as a means for choosing the right products in relation to the expected economically reasonable working life of the works.

3 Performance of the product and references to the methods used for its assessment*

Characteristic	Assessment of characteristic	
3.1 Safety in case of fire (BWR2) Reaction to fire	The components are classified in accordance with EN13501-1, and the EC Delegated regulation 2016/364/EU:	
	Component Class according to I 13501-1	EN
	ArmaProtect EFC1 E	
	ArmaProtect EFC2 E	
	Metal Strap A1	
	Metal Hook A1	
Resistance to fire	Classification according to EN 13501-2: See Annex A-D for further information of fire-residesigns.	stant
3.2 Hygiene, health, and the environment (BWR3) Content, emission and/or release of dangerous substances Air permeability (material property) Water Permeability (material property)	No performance assessed No performance assessed No performance assessed	
3.3 Safety and accessibility in use (BWR4) Mechanical resistance and stability	No performance assessed	
Resistance to impact/movement	No performance assessed	
Adhesion	No performance assessed	
Durability	The product fulfils the provisions related to durability in EAD 350454-00-1104 for use condition Y1.	
3.4 Protection against noise (BWR5)		
Airborne sound insulation	No performance assessed	
3.5 Energy Economy and heat retention (BWR6)		
Thermal properties	No performance assessed	
Water vapour permeability	No performance assessed	

3.6 Methods of verification

The characteristic values of the joint sealing system are based on the EAD 350454-00-1104.

3.7 General aspects related to the fitness for use of the product

The European Technical Assessment is issued for the product based on agreed data/information, deposited with ETA-Danmark, which identifies the product that has been assessed and judged. Changes to the product or production process, which could result in this deposited data/information being incorrect, should be notified to ETA-Danmark before the changes are introduced. ETA-Danmark will decide if such changes affect the ETA and consequently the validity of the CE marking based on the ETA and if so whether further assessment or alterations to the ETA, shall be necessary.

ArmaProtect EFC1 / EFC2 is manufactured in accordance with the provisions of this European Technical Assessment using the manufacturing processes as identified in the inspection of the plant by the notified inspection body and laid down in the technical documentation.

4 Attestation and verification of constancy of performance (AVCP)

4.1 AVCP system

According to the decision 1999/454/EC of the European Commission, as amended, the system(s) of assessment and verification of constancy of performance is system 1 (see Annex V to Regulation (EU) No 305/2011).

5 Technical details necessary for the implementation of the AVCP system, as foreseen in the applicable EAD

Technical details necessary for the implementation of the AVCP system are laid down in the control plan deposited at ETA-Danmark prior to CE marking

Issued in Copenhagen on 2023-03-22 by

Thomas Bruun Managing Director, ETA-Danmark

Annex A Intended use and specification of details

Separating element	Construction
Flexible walls	 Steel studs or timber studs lined on both faces with minimum 2 layer of boards (minimum thickness 12,5 mm) with classification A2-s1,d0 or A1 according to EN 13501-1 For timber stud walls there shall be a minimum distance of 100 mm of the penetration seal to any timber stud. The cavity between the penetration seal and the timber stud has to be closed with minimum 100 mm of insulation with classification A1 or A2 according to EN 13501-1 Minimum thickness 94 mm Classification according to EN 13501-2 [EI 90] This European Technical Assessment does not cover sandwich panel constructions and flexible walls were the lining does not cover studs on both sides. Penetrations in such constructions shall be tested on a case by case basis
Rigid walls	 Aerated concrete, concrete, masonry Minimum thickness 100 mm The rigid wall shall be classified in accordance with EN 13501-2 for the required fire resistance period
Rigid floors	 Aerated concrete, concrete Minimum density 550 kg/m³ Minimum thickness 150 mm The rigid floor shall be classified in accordance with EN 13501-2 for the required fire resistance period

| General

- ArmaProtect EFC1 / EFC2 can be used for metal pipes and plastic pipes according to clause 2.1 of the ETA in apertures in walls (vertical separating element) and floors (horizontal separating element) according to clause 2.1 of the ETA.
- Each metal pipe or plastic pipe which is to be sealed off has to be equipped separately with ArmaProtect EFC1 / EFC2; except for multiple penetrations of maximum three plastic pipes (clearance between pipes maximum 15 mm; linear arrangement, no clusters) according to clause 2.1 of the ETA made from PVC-U, PE-HD or PP with diameters and wall thicknesses as defined in Annex D-9 and Annex E-9 of the ETA these pipes can be equipped with one concerted pipe collar ArmaProtect EFC1 / EFC2. For details see Annex C-5 and Annex C-15 of the ETA.
- In some cases it is allowed to install ArmaProtect EFC1 / EFC2 on plastic pipes with bows on the bottom side of the floor and a connection sleeve within the floor. For details see Annex C-14, Annex D-5 and Annex E-7 to E-9 of the ETA.
- In some cases it is allowed for floor penetrations to install ArmaProtect EFC1 / EFC2 on vertical plastic pipes which are positioned directly in the corner of the wall (clearance between pipe and wall maximum 10 mm). The pipe collar ArmaProtect EFC1 / EFC2 covers the pipe only from wall to wall. For details see Annex C-11, Annex C-12, Annex E-2, Annex E-5, Annex E-7 to Annex E-9 of the ETA.

1.1 Pipe end configuration

- For plastic pipes classified with pipe end configuration U/U the pipe end configuration can be U/U, C/U, U/C and C/C.
- For plastic pipes classified with pipe end configuration U/C the pipe end configuration can be U/C and C/C.
- For metal pipes classified with pipe end configuration C/U the pipe end configuration can be C/U and C/C.

1.2 Orientation of the penetrating elements

- Metal pipes and plastic pipes (except for some plastic pipes according to Annex D-1, Annex D-2, Annex D-3, Annex E-1, Annex E-2 of the ETA) have to be installed perpendicular to the surface of the separating element.
- Some plastic pipes according to Annex D-1, Annex D-2, Annex D-3, Annex E-1, Annex E-2 of the ETA can be installed in all angles between 90° and 45°.
- In case of multiple penetrations of maximum three plastic pipes (linear arrangement, no clusters) according to clause 2.1 of the ETA made from PVC-U, PE-HD or PP with diameters and wall thicknesses as defined in Annex D-9 and Annex E-9 of the ETA equipped with one concerted pipe collar ArmaProtect EFC1 / EFC2 which are installed in vertical separating elements the plastic pipes shall only be positioned in horizontal direction. For details see Annex C-5 and Annex C-15 of the ETA.

ArmaProtect EFC1 / EFC2
- Details for installation -

1.3 Service support constructions

- All metal pipes and plastic pipes in flexible walls and rigid walls have to be supported on both sides of the separating element by service support constructions (e.g. pipe hangers) made of metal with a melting or decomposition point greater or equal than 945 °C for El 60, 1006 °C for El 90 or 1049 °C for El 120 (e.g. stainless steel or galvanized steel) according to the ETA-holder's installation instructions.
- All metal pipes and plastic pipes in rigid floors have to be supported at least on the top side of the separating element by service support constructions (e.g. pipe hangers) made of metal with a melting or decomposition point greater or equal than 945 °C for El 60, 1006 °C for El 90, 1049 °C for El 120, 1110 °C for El 180 or 1153 °C for El 240 (e.g. stainless steel or galvanized steel) according to the ETA-holder's installation instructions.
- The first support (service support construction) for metal pipes and plastic pipes in flexible walls and rigid walls has to be at maximum 650 mm (measured from the surface of the separating element).
- The first support (service support construction) for metal pipes in rigid floors has to be at maximum 550 mm (measured from the surface of the separating element).
- The first support (service support construction) for plastic pipes in rigid floors has to be at maximum 400 mm (measured from the surface of the separating element).
- All metal pipes and plastic pipes have to be fixed according to the ETA-holder's installation instructions to the service support construction.

2 Details for installation of ArmaProtect EFC1 / EFC2 (see Annex B to E-10 of the ETA)

 ArmaProtect EFC1 / EFC2 has to be installed according to the ETA-holder's installation instructions.

2.1 Plastic pipes and metal pipes in vertical separating elements

- For plastic pipes in vertical separating elements the pipe collar ArmaProtect EFC1 / EFC2
 has to be installed on both sides of the separating element (see Annex C-1 to Annex C-5 of
 the ETA).
- For metal pipes in vertical separating elements ArmaProtect EFC1 / EFC2 has to be installed on both sides flushed within the separating element (without "Metal Strap") (see Annex C-6, Annex C-7 and Annex D-9 of the ETA).

ArmaProtect EFC1 / EFC2	2
- Details for installation -	

2.2 Plastic pipes and metal pipes in horizontal separating elements

- For plastic pipes in horizontal separating elements the pipe collar ArmaProtect EFC1 / EFC2
 has to be installed at the bottom side of the separating element (see Annex C-8 to Annex C15 of the ETA).
- For metal pipes in horizontal separating elements two ArmaProtect EFC1 / EFC2 which have to be arranged one behind the other have to be installed at the bottom side flushed within the separating element (without "Metal Strap") (see Annex C-16, Annex E-9 and Annex E-10 of the ETA).
- For steel pipes and stainless steel pipes a pipe collar ArmaProtect EFC1 / EFC2 can alternatively be installed at the bottom side of the separating element (see Annex C-17 and Annex E-10 of the ETA).

2.3 Installation of ArmaProtect EFC1 / EFC2

- The metal pipes and plastic pipes to be sealed off have to be wrapped with ArmaProtect EFC1 / EFC2 with the corresponding number of layers specified in Annex D-1 to Annex D-9 and Annex E-1 to Annex E-10 of the ETA.
- It is not allowed to combine ArmaProtect EFC1 and EFC2 in one penetration seal.
- If metal pipes or plastic pipes are insulated with "AF/ArmaFlex", "SH/ArmaFlex" or Polyethylene sound insulation (e.g. "THERMACOMPACT TF™") according to clause 1 of the ETA ArmaProtect EFC1 / EFC2 has to be wrapped around the insulation.

2.4 Installation of "Metal Strap"

• If metal pipes or plastic pipes have to be equipped with pipe collar ArmaProtect EFC1 / EFC2, the intumescent inlay ArmaProtect EFC1 / EFC2 has to be fixed by one layer of "Metal Strap" (see Annex C-1 to Annex C-5, Annex C-8 to Annex C-15, Annex C-17 and Annex E-10 of the ETA). The "Metal Strap" has to be fixed with at least the corresponding number of "Metal Hooks" and the corresponding means of fixation (e.g. threaded steel bolts) to the separating element as specified below.

Separating element	Orientation	Pipe outer diameter (mm)	Minimum number of Metal Hooks
	perpendicular	≤ 50	2
	perpendicular	> 50 to ≤ 110	3
Flexible wall	perpendicular	> 110 to ≤ 160	4
	angle between 90° and 45°	≤ 50	3
	angle between 90° and 45°	> 50 to ≤ 110	4
	angle between 90° and 45°	> 110 to ≤ 160	6
	perpendicular	≤ 50	2
Rigid wall	perpendicular	> 50 to ≤ 110	3
or	perpendicular	> 110	4
Rigid floor	angle between 90° and 45°	≤ 50	3
	angle between 90° and 45°	> 50 to ≤ 110	4
	angle between 90° and 45°	> 110 to ≤ 160	6

ArmaProtect	EFC1	/ EFC2

- Details for installation -

2.4.1 Installation of "Metal Strap" in case of flexible walls acc. to cl. 2.1 of the ETA

- The "Metal Straps" have to be installed on both sides of the flexible wall.
- The minimum number of "Metal Hooks" has to be taken from the table above.
- The "Metal Hooks" shall be distributed equally around the pipe to be sealed off.
- In case of multiple penetrations of maximum three plastic pipes (clearance between pipes maximum 15 mm; linear arrangement, no clusters) according to clause 2.1 of the ETA made from PVC-U, PE-HD or PP through one concerted pipe collar ArmaProtect EFC1 / EFC2 between each pipe one "Metal Hook" on the top side and the bottom side of the "Metal Strap" has to be installed.
- The "Metal Straps" have to be fixed by threaded steel bolts (outer diameter 6 mm to 8 mm for pipes with outer diameter 50 mm or 8 mm for pipes with outer diameter > 50 mm; length thickness of the separating element) and on both sides of the separating element with washers and nuts (corresponding to the outer diameter of the threaded steel bolts).
- 2.4.2 Installation of "Metal Strap" in case of rigid walls and rigid floors acc. to cl. 2.1 of the ETA
 - The "Metal Straps" have to be installed on both sides of the rigid wall.
 - The "Metal Strap" has to be installed on the bottom side of the rigid floor.
 - The minimum number of "Metal Hooks" has to be taken from the table above.
 - The "Metal Hooks" shall be distributed equally around the pipe to be sealed off.
 - In case the "Metal Strap" is installed on a vertical plastic pipe which is positioned directly in the corner of the wall (clearance between pipe and wall maximum 10 mm) three "Metal Hooks" have to be used (one "Metal Hook" in each corner and one in the middle of the "Metal Strap").
 - In case of multiple penetrations of maximum three plastic pipes (clearance between pipes maximum 15 mm; linear arrangement, no clusters) according to clause 2.1 of the ETA made from PVC-U, PE-HD or PP through one concerted pipe collar ArmaProtect EFC1 / EFC2 between each pipe one "Metal Hook" on the top side and the bottom side of the "Metal Strap" has to be installed.
 - The "Metal Strap" has to be fixed by appropriate steel dowels resp. steel screw anchors (outer diameter 6 mm) and washers (corresponding to the outer diameter of the steel dowels resp. steel screw anchors). In case of aerated concrete the "Metal Strap" can alternatively be fixed by steel dry-wall screws (outer diameter 5 mm; length 50 mm) and washers (corresponding to the outer diameter of the steel dry-wall screws).

ArmaProtect EFC1 / EFC2
- Details for installation -

2.5 Insulation

- Metal pipes according to Annex E-8 and Annex E-10 of the ETA have to be insulated with "AF/ArmaFlex".
- Plastic pipes can be insulated with "AF/ArmaFlex", "SH/ArmaFlex" or Polyethylene sound insulation (e.g. "THERMACOMPACT TF™") according to clause 1 of the ETA. In some cases it is mandatory to insulate the plastic pipes. For details see Annex D-1 to Annex D-9 and Annex E-1 to Annex E-10 of the ETA.
- 2.5.1 Installation of "AF/ArmaFlex" or "SH/ArmaFlex"
 - The thickness of the tube has to correspond with the provisions given in Annex D-1 to Annex D-9 and Annex E-1 to Annex E-10 of the ETA.
 - The length of the tube of has to be 500 mm (local-sustained LS or continued-sustained CS) on both sides of the separating element (measured from the surface of the separating element).
 - The tube has to be continuous along the required minimum insulation length.
 - When installing the tubes all butt joints and longitudinal joints (except for tubes with self-adhesive device) have to be glued with "ArmaFlex 520" and can be covered with "AF/ArmaFlex Band selbstklebend" (AF/ArmaFlex self-adhesive tape) or "SH/ArmaFlex Band selbstklebend" (SH/ArmaFlex self-adhesive tape).
 - The amount of "ArmaFlex 520" shall not be more than given in the technical literature of the manufacturer.
 - The strip of "AF/ArmaFlex Band selbstklebend" (AF/ArmaFlex self-adhesive tape) or "SH/ArmaFlex Band selbstklebend" (SH/ArmaFlex self-adhesive tape) have to be 50 mm x 3 mm (width x thickness).
 - Branches or elbows also have to be equipped with tubes along the required minimum insulation length (500 mm - measured from the surface of the separating element) on both sides of the separating element.
 - For further details see technical literature of the manufacturer.
- 2.5.2 Installation of Polyethylene sound insulation (e.g. THERMACOMPACT TF™) acc. to cl. 1 of the ETA
 - The tubes can either be pushed onto the pipe or slotted and wrapped around the pipe.
 - The pipes can be insulated in the penetration area exclusively (flushed within the penetration seal) as well as at their complete length.
 - As the dimensions of the tubes are given, the excess insulation material can be partially (on width between 20 mm to 40 mm) folded over the other at one point so that the thickness becomes 12 mm.
 - For further details see technical literature of the manufacturer.

ArmaProtect EFC1 / EFC2 - Details for installation -	Annex A-6

2.6 Annular gap

- The annular gap (maximum width 30 mm) between the penetrating elements (metal pipes and plastic pipes - including insulation) and the vertical separating element has to be completely filled with "Gap Filler" according to clause 1 of the ETA on both sides of the separating element.
- The annular gap (maximum width 50 mm) between the penetrating elements (metal pipes and plastic pipes - including insulation) and the horizontal separating element has to be completely filled with "Gap Filler" according to clause 1 of the ETA on both sides of the separating element.
- The annular gap (maximum width 50 mm) between plastic pipes (including insulation) "Wavin SiTech+", "Geberit Silent-PP", "POLO-KAL NG" or "RAUPIANO PLUS".

3 Minimum working clearances

- The minimum clearance between two non-insulated pipes (linear arrangement, no clusters) is 100 mm (measured from the surface of the pipe).
- The minimum clearance between two pipes (linear arrangement, no clusters) insulated with "AF/ArmaFlex", "SH/ArmaFlex" or Polyethylene sound insulation (e.g. "THERMACOMPACT TF™") according to clause 1 of the ETA is 100 mm (measured from the surface of the insulation).
- For multiple penetrations the minimum clearance between maximum three plastic pipes (linear arrangement, no clusters) according to clause 2.1 of the ETA made from PVC-U, PE-HD or PP with diameters and wall thicknesses as defined in Annex D-9 and Annex E-9 of the ETA equipped with one concerted pipe collar ArmaProtect EFC1 / EFC2 is 0 mm (measured from the surface of the pipe).

4 Transport and storage


• The indications of the manufacturer regarding transport and storage (minimum and maximum storing temperature, maximum duration of storage) have to be followed.

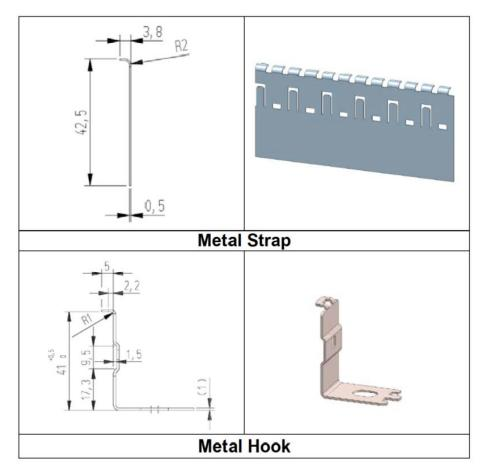
5 Use, maintenance and repair

- The fire resistance of the penetration seal shall not be negatively affected by future changes to buildings or building elements.
- The assessment of the fitness for use is based on the assumption that necessary maintenance and repair if required is carried out in accordance with the manufacturer's instructions during the assumed intended working life.

ArmaProtect EFC1 / EFC2
- Details for installation -

Annex B
Description of the pipe collar

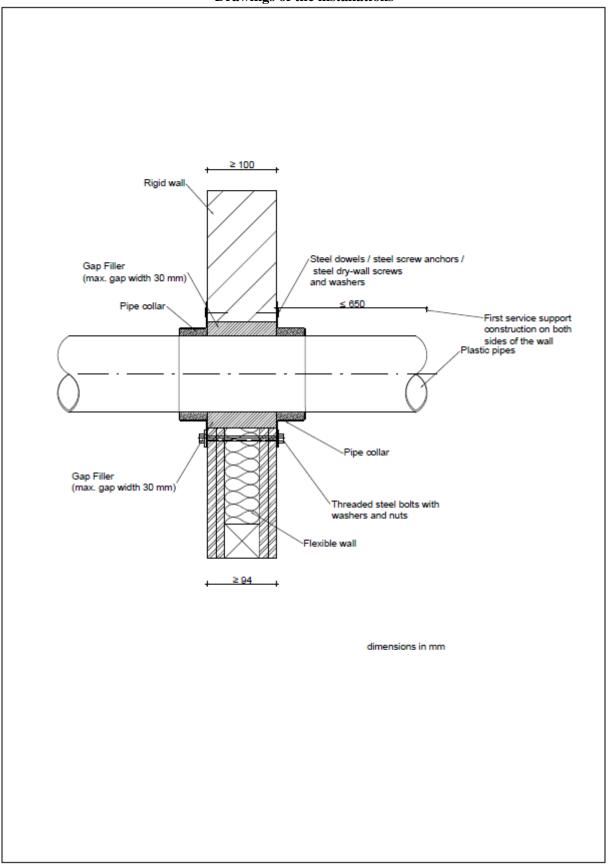


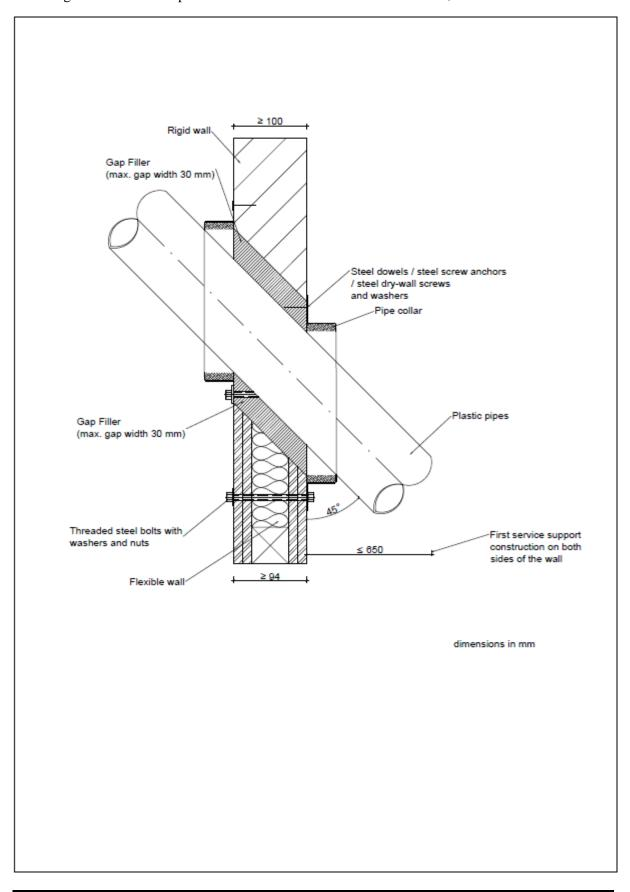


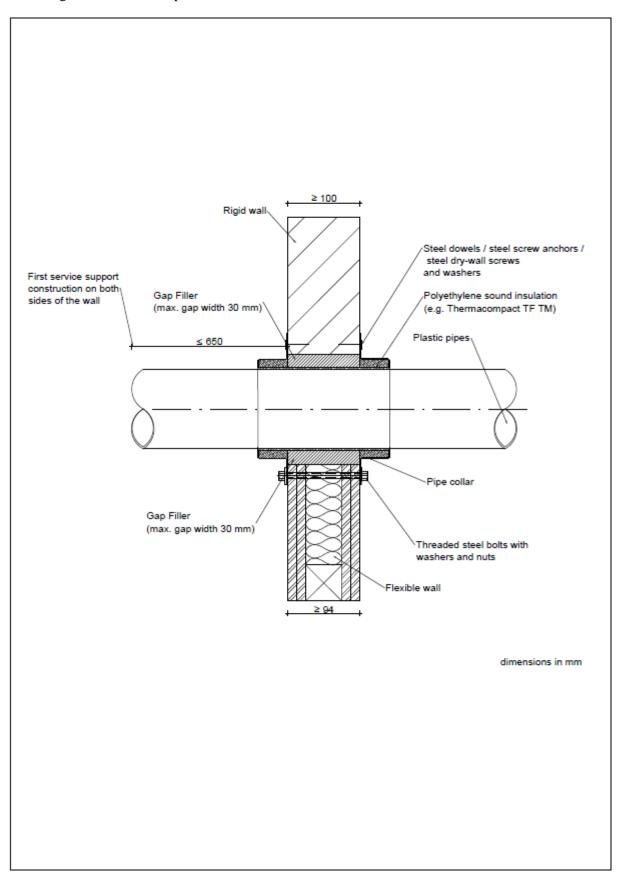
ArmaProtect EFC1 / EFC2 - Description of the pipe collar -

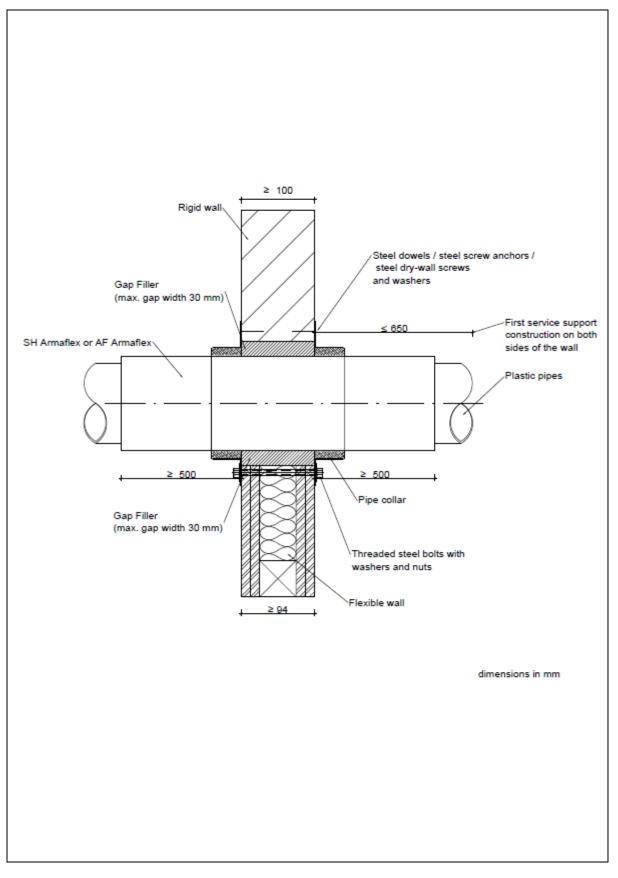
Annex B-1

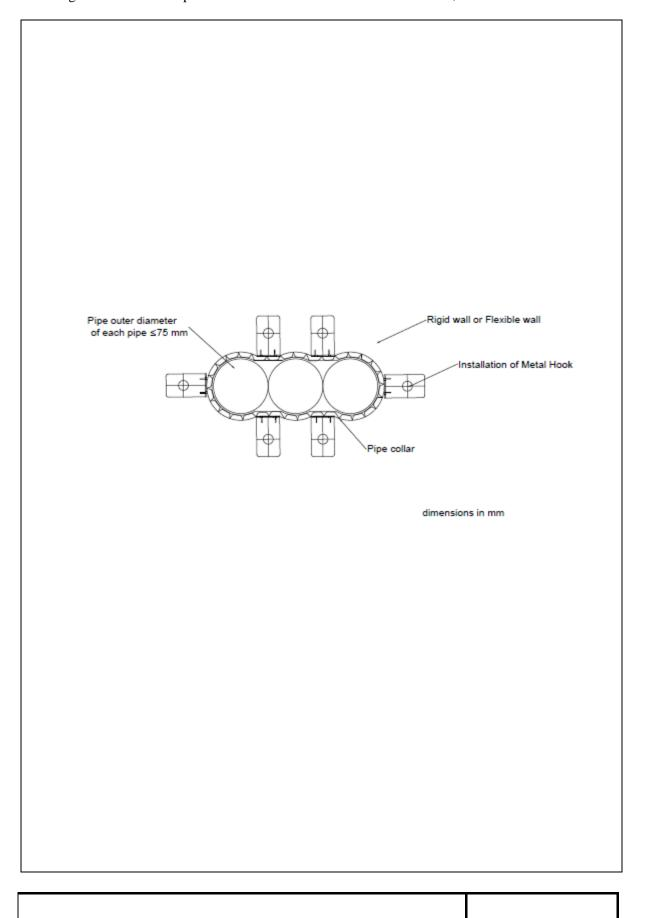
Annex C Drawings of the installations

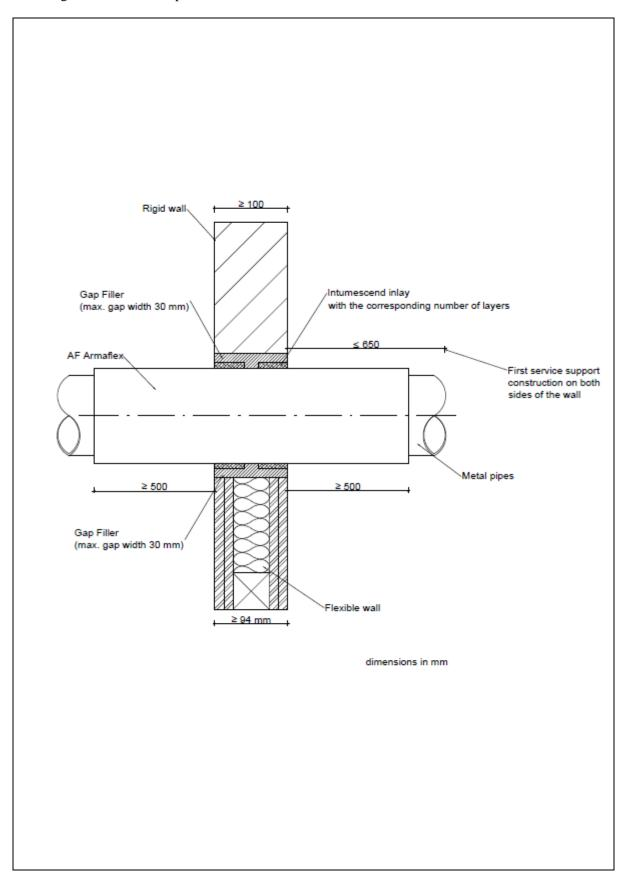




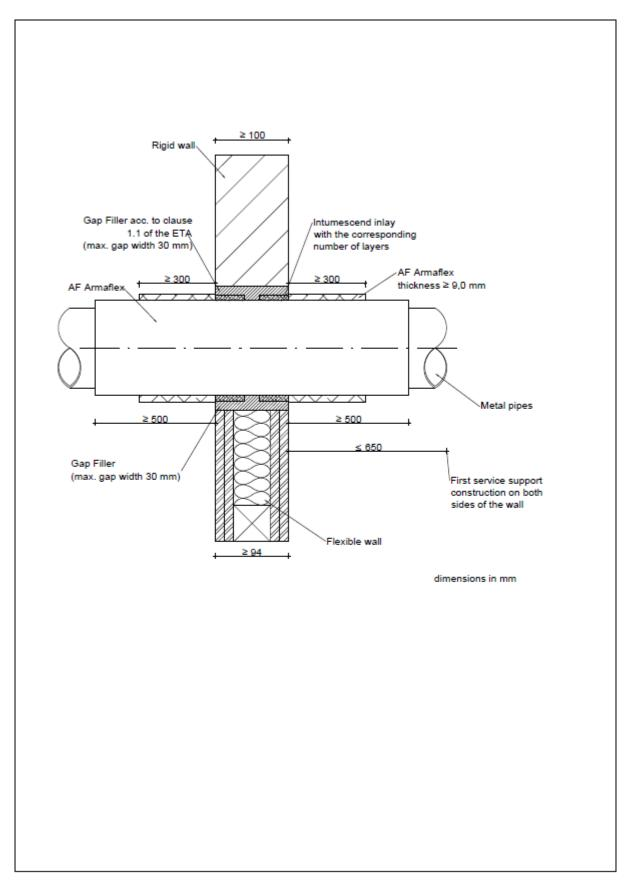


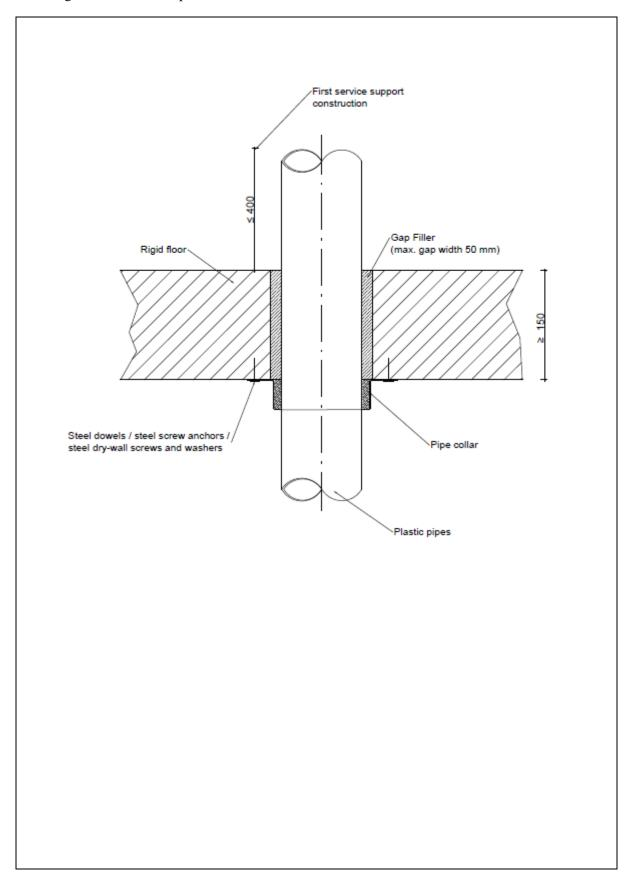




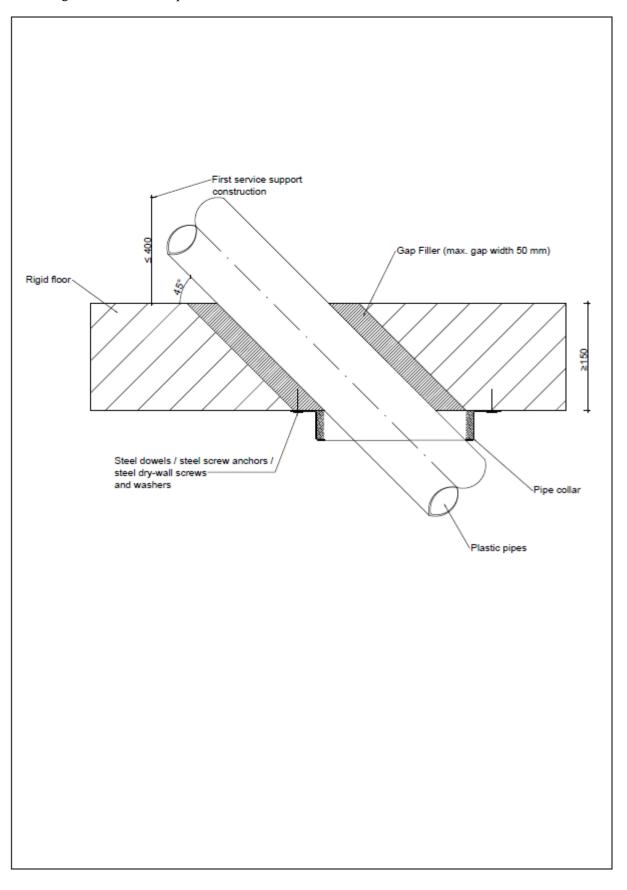


Annex C-6

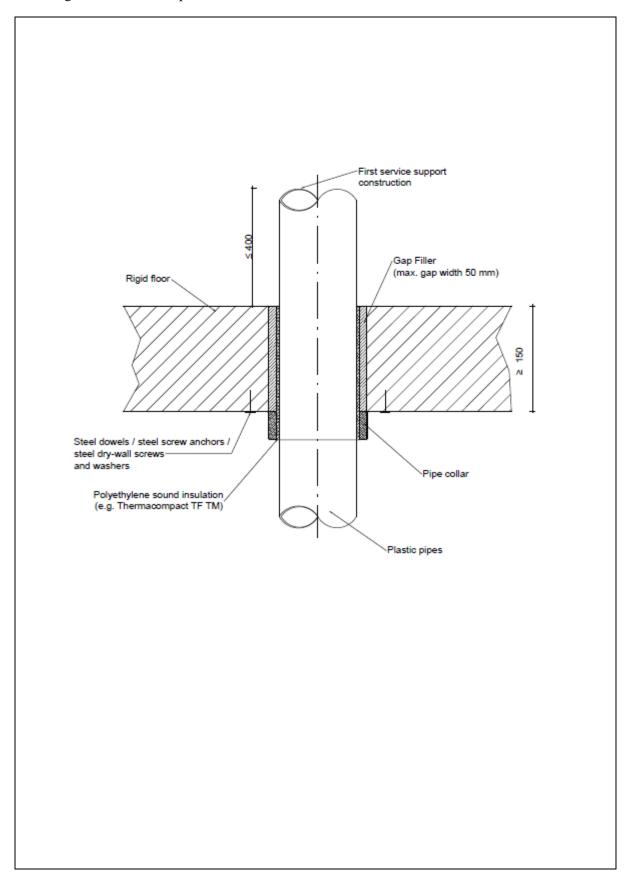




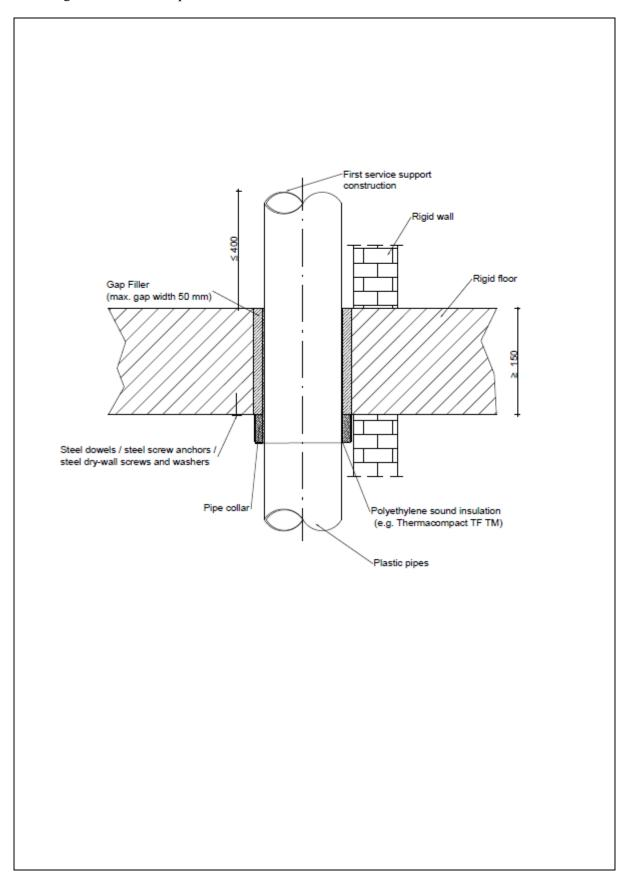
	Annex C-8
--	-----------

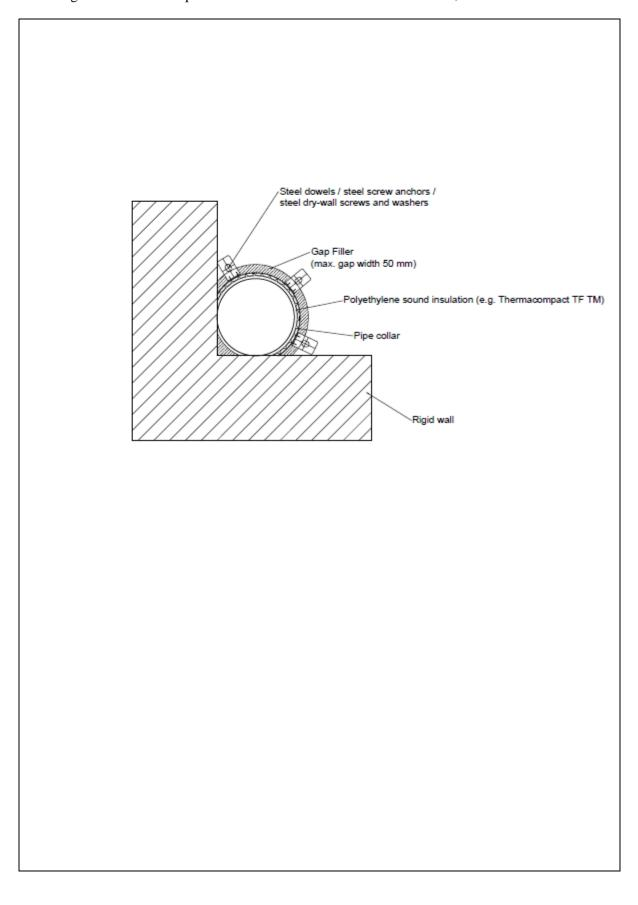


Annex C-9

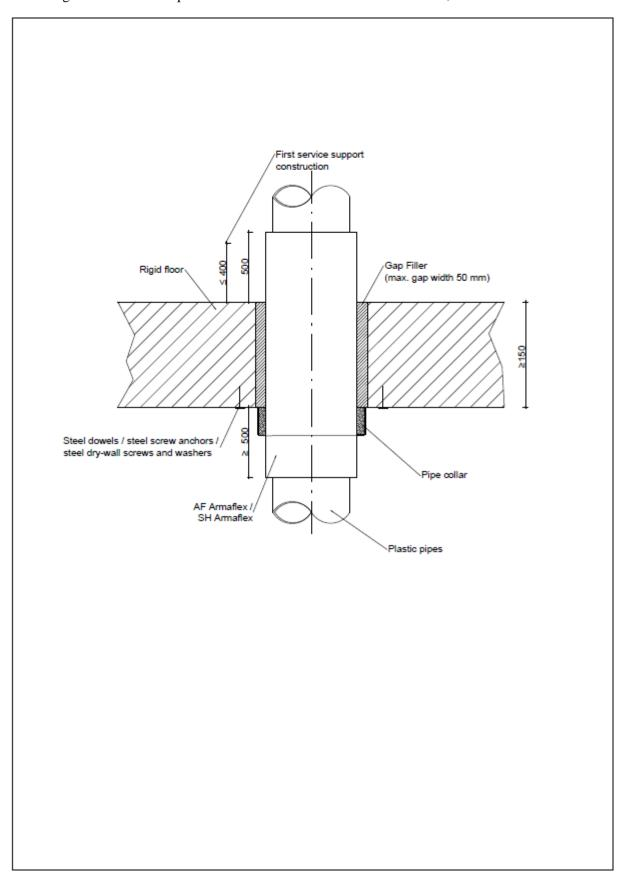


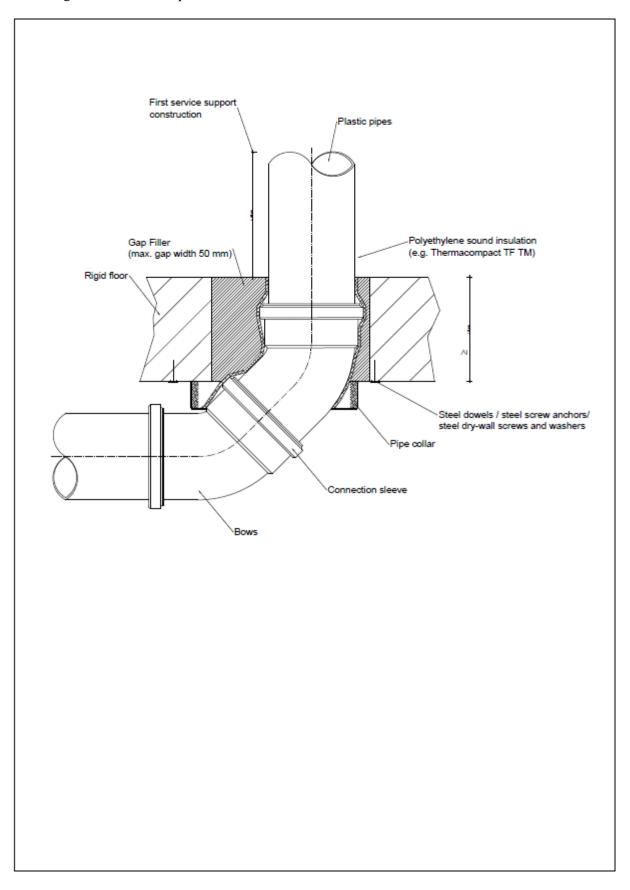
Annex C-10

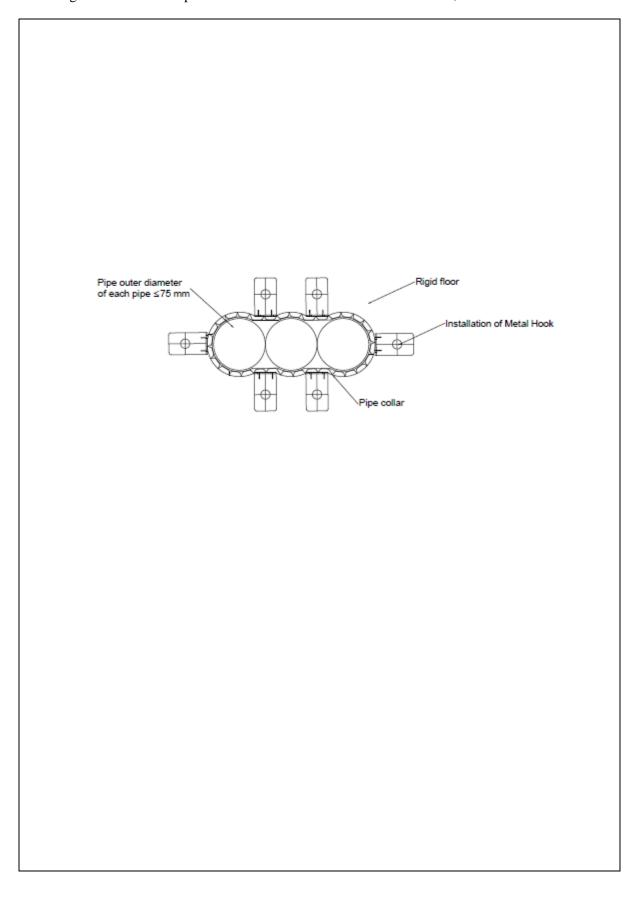


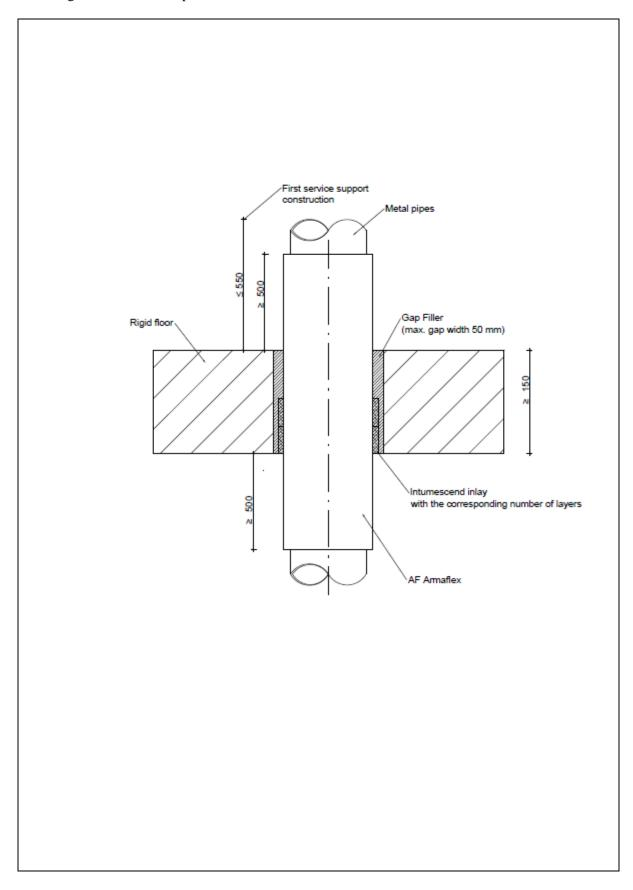


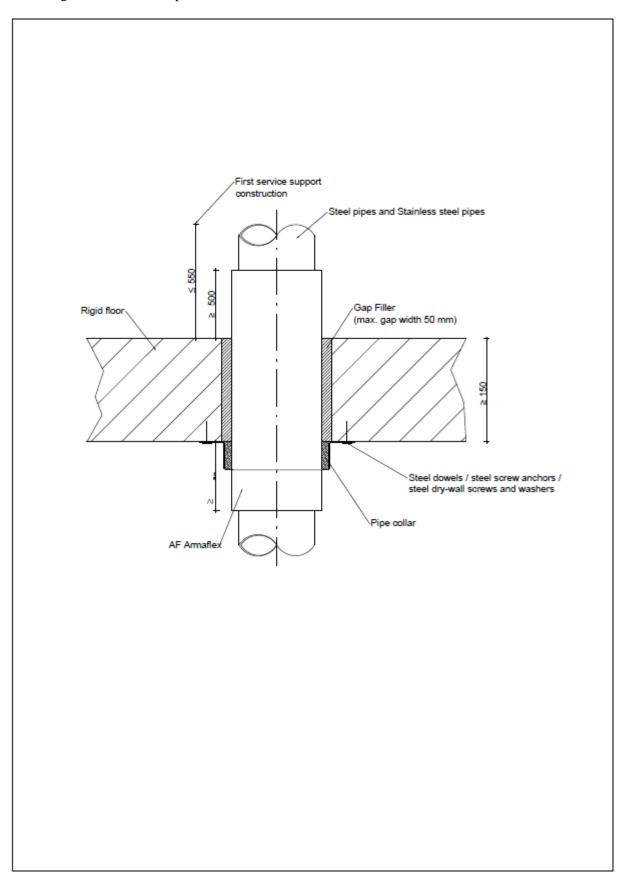
	Annex C-12
--	------------











	Annex C-17
--	------------

Annex D Resistance to fire classifications

In the following tables the below applies for the insulation thickness and applicable inlay

X = valid intumescent inlay --- = no insulation allowed

PVC-U pipes acc. to cl. 2.1 of the ETA, non-insulated - in flexible walls and rigid walls acc. to cl. 2.1 of the ETA							
	Pipe dimensions (mm)		Insulation Intumescent inlay	Fire resistance			
Outer diameter	Wall thickness	thickness (mm)	ArmaProtect EFC1	ArmaProtect EFC2	Nr. of layers	classification	
≤ 50	1,8 to 5,6		х	х	2	EI 120-U/C E 120-U/C	
> 50 to ≤ 75	1,8 to 8,4		х	х	3	EI 120-U/C E 120-U/C	
>75 to ≤110	1,8 to 12,3		х	х	4	EI 120-U/C E 120-U/C	
> 110 to ≤ 125	2,2 to12,2		х	х	5	EI 120-U/C E 120-U/C	
> 125 to ≤ 160	3,2 to 11,9		Х	Х	6	EI 120-U/C E 120-U/C	

PVC-U pipes acc. to cl. 2.1 of the ETA, non-insulated, installed in an angle between 90° and 45° - in flexible walls and rigid walls acc. to cl. 2.1 of the ETA							
Pipe dimensions (mm) Insulation		Intume	scent inlay	Fire resistance			
Outer diameter	Wall thickness	thickness (mm)	ArmaProtect EFC1	ArmaProtect EFC2	Nr. of layers	classification	
≤ 50	1,8 to 5,6		х	х	2	EI 120-U/C E 120-U/C	
> 50 to ≤ 75	1,8 to 8,4		х	Х	3	EI 120-U/C E 120-U/C	
>75 to ≤ 110	1,8 to12,3		Х	Х	4	EI 120-U/C E 120-U/C	
>110 to ≤ 125	2,2 to 12,2		х	Х	6	EI 120-U/C E 120-U/C	
>125 to ≤ 160	3,2 to 11,9		х	Х	8	EI 90-U/C E 90-U/C	

PVC-U pipes acc. to cl. 2.1 of the ETA, insulated with Polyethylene sound insulation (e.g. THERMACOMPACT TF™) acc. to cl. 1 of the ETA- in flexible walls and rigid walls acc. to cl. 2.1 of the ETA

Pipe dimensions (mm)		Insulation thickness	Intumescent inlay			Fire resistance
Outer diameter	Wall thickness	(mm)	ArmaProtect EFC1	ArmaProtect EFC2	Nr. of layers	classification
≤ 50	1,8	≤ 4	Х	Х	4	EI 90-U/C E 120-U/C
> 50 to ≤ 75	1,8	≤ 4	Х	Х	5	EI 90-U/C E 120-U/C
> 75 to ≤ 110	1,8	≤ 4	Х	Х	4	EI 90-U/C E 120-U/C
> 110 to ≤ 125	1,8 to 2,2	≤ 4	Х	Х	6	EI 90-U/C E 120-U/C
≤ 50	1,8 to 5,6	≤ 4		Х	2	EI 120-U/U E 120-U/U
> 50 to ≤ 75	1,8 to 8,4	≤ 4		Х	3	EI 90-U/U E 120-U/U
> 75 to ≤ 110	1,8 to 11,9	≤ 4		Х	4	EI 90-U/U E 120-U/U
> 110 to ≤ 125	3,2 to 11,9	≤ 4		Х	5	EI 90-U/U E 120-U/U
> 125 to ≤ 160	3,2 to 11,9	≤ 4		Х	6	EI 120-U/U E 120-U/U

PE-HD pipes acc. to cl. 2.1 of the ETA, non-insulated - in flexible walls and rigid walls acc. to cl. 2.1 of the ETA							
Pipe dimensions (mm)		Insulation	Intu	Intumescent inlay			
Outer Diameter	Wall thickness	thickness (mm)	ArmaProtect EFC1	ArmaProtect EFC2	Nr. of layers	Fire resistance classification	
≤ 50	1,8 to 4,6		Х	Х	2	EI 120-U/C E 120-U/C	
> 50 to ≤ 75	1,8 to 8,4		Х	Х	3	EI 120-U/C E 120-U/C	
> 75 to ≤ 110	2,7 to 10,0		Х	Х	4	EI 120-U/C E 120-U/C	
> 110 to ≤ 160	4,0		Х	Х	8	EI 120-U/C E 120-U/C	
> 110 to ≤ 160	> 4,0 to 14,6		Х	Х	8	EI 60-U/C E 60-U/C	

PE-HD pipes acc. to cl. 2.1 of the ETA, non-insulated, installed in an angle between 90° and 45° - in flexible walls and rigid walls acc. to cl. 2.1 of the ETA							
Pipe dimensions (mm)		Insulation	In	tumescent inlay	Financiatana		
Outer Diameter	Wall thickness	thickness (mm)	ArmaProtect EFC1	ArmaProtect EFC2	Nr. of layers	Fire resistance classification	
≤ 50	1,8		Х	Х	2	EI 120-U/C E 120-U/C	
> 50 to ≤ 75	1,8		Х	X	4	EI 90-U/C E 90-U/C	
> 75 to ≤ 110	2,7		Х	Х	5	EI 90-U/C E 90-U/C	
> 110 to ≤ 125	3,2		Х	Х	7	EI 90-U/C E 90-U/C	
> 125 to ≤ 160	4,0		Х	Х	8	EI 90-U/C E 90-U/C	

PE-HD pipes acc. to cl. 2.1 of the ETA, insulated with Polyethylene sound insulation (e.g. THERMACOMPACT TF™) acc. to cl. 1 of the ETA- in flexible walls and rigid walls acc. to cl. 2.1 of the ETA							
Pipe dimensions (mm)		Insulation Intumescen		ent inlay		Fire resistance	
Outer diameter	Wall thickness	thickness (mm)	ArmaProtect ArmaProtect EFC1 EFC2		Nr. of layers	classification	
≤ 50	1,8 to 4,6	≤ 4	Х	Х	2	EI 120-U/C E 120-U/C	
> 50 to ≤ 75	1,8 to 6,8	≤ 4	Х	Х	3	EI 120-U/C E 120-U/C	
> 75 to ≤ 110	1,8 to 10,0	≤ 4	Х	Х	4	EI 120-U/C E 120-U/C	
> 110 to ≤160	4,0	≤ 4	Х	Х	6	EI 120-U/C E 120-U/C	
> 110 to ≤ 160	> 4,0 to 14,6	≤ 4	Х	Х	6	EI 90-U/C E 120-U/C	
≤ 50	1,8 to 4,6	≤ 4		Х	2	EI 120-U/U E 120-U/U	
> 50 to ≤75	2,7	≤ 4		Х	3	EI 120-U/U E 120-U/U	
> 75 to ≤ 110	2,7	≤ 4		Х	4	EI 120-U/U E 120-U/U	

PP pipes acc. to cl. 2.1 of the ETA, non-insulated - in flexible walls and rigid walls acc. to cl. 2.1 of the ETA							
Pipe dimensions(mm)		Insulation	Intumescent inlay				
Outer diameter	Wall thickness	thickness (mm)	ArmaProtect EFC1	ArmaProtect EFC2	Nr. of layers	Fire resistance classification	
≤ 50	1,8 to 4,6		Х	Х	2	EI 120-U/C E 120-U/C	
> 50 to ≤ 75	1,8 to 8,4		X	Х	3	EI 120-U/C E 120-U/C	
> 75 to ≤ 110	2,7 to 10,0		Х	Х	4	EI 120-U/C E 120-U/C	
> 110 to ≤ 160	4,0		Х	Х	8	EI 90-U/C E 120-U/C	
> 110 to ≤ 160	> 4,0 to 14,6		X	Х	6	EI 90-U/C E 90-U/C	

PP pipes acc. to cl. 2.1 of the ETA, non-insulated, installed in an angle between 90° and 45° -in flexible walls and rigid walls acc. to cl. 2.1 of the ETA							
Pipe dimensions(mm)		Insulation			Fire resistance		
Outer diameter	Wall thickness	thickness (mm)	ArmaProtect EFC1	ArmaProtect EFC2	Nr. of layers	classification	
≤ 50	1,8		Х	Х	2	EI 120-U/C E 120-U/C	
50 to ≤ 75	1,8		X	Х	3	EI 120-U/C E 120-U/C	
>75 to ≤ 110	2,7		Х	Х	4	EI 120-U/C E 120-U/C	

PP pipes acc. to cl. 2.1 of the ETA, insulated with Polyethylene sound insulation (e.g. THERMACOMPACT TF™) acc. to cl. 2.1 of the ETA- in flexible walls and rigid walls acc. to cl. 2.1 of the ETA								
Pipe dimension (mm)		Insulation	Intumescent inlay			Fire resistance		
Outer diameter	Wall thickness	thickness (mm)	ArmaProtect EFC1	ArmaProtect EFC2	Nr. of layers	classification		
≤ 50	1,8 to 4,6	5 4		X	2	EI 120-U/U E 120-U/U		
50 to ≤ 75	1,8 to2,7	5 4		Х	3	EI 120-U/U E 120-U/U		
>75 to ≤ 110	2,7	5 4		X	4	EI 120-U/U E 120-U/U		

Plastic pipes alpex F50 PROFI acc. to cl. 2.1 of the ETA, non-insulated -in flexible walls and rigid walls acc. to cl. 2.1 of the ETA							
Pipe dimensions(mm)		Insulation thickness	Intumescent inlay			Fire resistance	
Outer diameter	Wall thickness	(mm)	ArmaProtect EFC1	ArmaProtect EFC2	Nr. of lavers	classification	
≤ 16	2,0		Х	Х	2	EI 120-U/C E 120-U/C	

Plastic pipes alpex F50 PROFI and alpex L acc. to cl. 2.1 of the ETA, insulated with SH/ArmaFlex (length ≥ 500 mm - on both sides of the separating element, local-sustained LS or continued-sustained CS) - in flexible walls and rigid walls acc. to cl. 2.1 of the ETA

Pipe din	nensions(mm)	Insulation	Intumescent inlay			Fire resistance
Outer diameter	Wall thickness	thickness (mm)	ArmaProtect EFC1	ArmaProtect EFC2	Nr. of layers	classification
≤ 16	2,0	9,0	Х	Х	2	EI 120-U/C E 120-U/C
≤ 50	4,0	10,0	Х	Х	3	EI 60-U/C E 120-U/C
≤ 75	5,0	9,0	Х	Х	4	EI 90-U/C E 120-U/C
≤ 75	5,0	> 9,0 to 20,0	Х	Х	5	EI 90-U/C E 90-U/C
≤ 75	5,0	> 20,0 to 30,0	Х	Х	6	EI 90-U/C E 90-U/C
≤ 75	5,0	> 30,0 to 44,0	Х	Х	6	EI 90-U/C E 120-U/C

Plastic pipes alpex F50 PROFI and alpex L acc. to cl. 2.1 of the ETA, insulated with AF/ArmaFlex (length ≥ 500 mm - on both sides of the separating element, local-sustained LS or continued-sustained CS) - in flexible walls and rigid walls acc. to cl. 2.1 of the ETA

	oo, in noxible wane and right wane agents on art of the art.							
•	nensions nm)	Insulation thickness	Intumescent inlay			Fire resistance		
Outer diameter	Wall thickness	(mm)	ArmaProtect EFC1	ArmaProtect EFC2	Nr. of layers	classification		
≤75	5,0	9,5	Х	Х	4	EI 120-U/C E 120-U/C		
≤75	5,0	> 9,5 to 20,0	Х	Х	5	EI 120-U/C E 120-U/C		
≤75	5,0	> 20,0 to 30,0	Х	Х	6	EI 120-U/C E 120-U/C		

Plastic pipes BluePower® acc. to cl. 2.1 of the ETA, insulated with Polyethylene sound insulation(e.g. THERMACOMPACT TF™) acc. to cl. 1 of the ETA- in flexible walls and rigid walls acc. to cl. 2.1 of the ETA

Pipe dimensions (mm) Insulation			Intumesc	ent inlay	Fire resistance	
Outer diameter	Wall thickness	thickness (mm)	ArmaProtect EFC1	ArmaProtect EFC2	Nr. of layers	classification
≤ 50	1,8	≤ 4	Х	Х	2	EI 120-U/C E 120-U/C
≤ 75	2,5	≤ 4	Х	Х	3	EI 120-U/C E 120-U/C
≤ 110	3,4	≤ 4	Х	Х	4	EI 120-U/C E 120-U/C

Plastic pipes Uponor Unipipe Mehrschichtverbundrohr MLC acc. to cl. 2.1 of the ETA, non-insulated -in flexible walls and rigid walls acc. to cl. 2.1 of the ETA						
-	nensions m)	Insulation	Intumescent inlay			Fire resistance
Outer diameter	Wall thickness	thickness (mm)	ArmaProtect ArmaProtect Nr. of EFC1 EFC2 layers			classification
≤ 16	2,0		Х	Х	2	EI 120-U/C E 120-U/C

Plastic pipes Uponor Unipipe Mehrschichtverbundrohr MLC acc. to cl. 2.1 of the ETA, insulated with SH/ArmaFlex (length ≥ 500 mm - on both sides of the separating element, local-sustained LS or continued-sustained CS)- inflexible walls and rigid walls acc. to cl. 2.1 of the ETA

		-				
•	nensions nm)	Insulation	Intumescent inlay		Fire resistance	
Outer diameter	Wall thickness	thickness (mm)	ArmaProtect EFC1	ArmaProtect EFC2	Nr. of layers	classification
≤ 16	2,0	9,0	Х	Х	2	EI 120-U/C E 120-U/C
≤ 50	4,5	10,0	Х	X	3	EI 60-U/C E 120-U/C
≤ 110	10,0	9,0	Х	X	6	EI 120-U/C E 120-U/C
≤ 110	10,0	≤ 9,0 to 20,0	Х	Х	6	EI 90-U/C E 120-U/C

Plastic pipes Uponor Unipipe Mehrschichtverbundrohr MLC acc. to cl. 2.1 of the ETA, insulated with AF/ArmaFlex (length ≥ 500 mm - on both sides of the separating element, local-sustained LS or continued-sustained CS) - in flexible walls and rigid walls acc. to cl. 2.1 of the ETA

	nensions nm)	Insulation	Intumescent inlay			Fire resistance
Outer diameter	Wall thickness	thickness (mm)	ArmaProtect EFC1	ArmaProtect EFC2	Nr. of layers	classification
≤ 50	4,5	27,5	Х	Х	4	EI 120-U/C E 120-U/C
≤ 110	10,0	9,5	X	X	6	EI 120-U/C E 120-U/C
≤ 110	10,0	19,0	X	X	6	EI 90-U/C E 120-U/C
≤ 110	10,0	30,0	X	Х	6	EI 120-U/C E 120-U/C

Plastic pipes Wavin SiTech+ acc. to cl. 2.1 of the ETA, insulated with Polyethylene sound insulation (e.g. THERMACOMPACT TF™) acc. to cl. 1 of the ETA- in flexible walls and rigid walls acc. to cl. 2.1 of the ETA

Pipe dim (m	nensions m)	Insulation	Intumescent inlay		Fire resistance	
Outer diameter	Wall thickness	thickness (mm)	ArmaProtect EFC1	ArmaProtect EFC2	Nr. of layers	classification
≤ 50	2,0	≤ 4	Х	X	2	EI 120-U/C E 120-U/C
≤ 110	3,6	≤ 4	Х	X	4	EI 90-U/C E 120-U/C
≤110	3,6	≤ 4	Х	Х	5	EI 120-U/C E 120-U/C
≤ 160	5,3	≤ 4	X	X	8	EI 120-U/C E 120-U/C
≤ 50	2,0	≤ 4		Х	2	EI 120-U/U E 120-U/U
≤ 75	2,6	≤ 4		Х	3	EI 120-U/U E 120-U/U
≤110	3,6	≤ 4		Х	4	EI 120-U/U E 120-U/U

Plasti	Plastic pipes Fusiotherm®Stabiverbundrohr acc. to cl. 2.1 of the ETA, non-insulated -in flexible walls and rigid walls acc. to cl. 2.1 of the ETA							
-	nensions nm)	Insulation	Intumes	cent inlay		Fire resistance		
Outer diameter	Wall thickness	thickness (mm)	ArmaProtect EFC1	ArmaProtect EFC2	Nr. of layers	classification		
≤16	2,2		Х	Х	2	EI 120-U/C E 120-U/C		
≤ 50	6,9		Х	Х	2	EI 120-U/C E 120-U/C		
≤ 75	6,9		Х	Х	3	EI 120-U/C E 120-U/C		
≤ 110	15,2		Х	Х	4	EI 120-U/C E 120-U/C		

Plastic pipes Fusiotherm®Stabiverbundrohr acc. to cl. 2.1 of the ETA, insulated with SH/ArmaFlex (length ≥ 500 mm - on both sides of the separating element, local-sustained LS or continued- sustained CS) - in flexible walls and rigid walls acc. to cl. 2.1 of the ETA Pipe dimensions Intumescent inlay Insulation (mm) Fire resistance thickness ArmaProtect ArmaProtect classification Wall Outer Nr. of (mm) EFC1 EFC2 layers diameter thickness EI 120-U/C Χ Χ 3 ≤16 2.2 9,0 E 120-U/C EI 120-U/C Χ 3 ≤ 50 6,9 10,0 Χ E 120-U/C

500 mm -	on both sides of	of the separating	element, local-			AF/ArmaFlex (length ≥ -sustained CS) in flexible
	walls and rigid walls acc. to cl. 2.1 of the ETA Pipe dimensions					
•	ım)	Insulation	Intumescent inlay			Fire resistance
Outer diameter	Wall thickness	thickness (mm)	ArmaProtect ArmaProtect Nr. of EFC1 EFC2 layers			classification
≤ 110	15,2	31,0	Х	Х	6	EI 120-U/C E 120-U/C

Plastic pipes Geberit Silent-PP acc. to cl. 2.1 of the ETA, insulated with Polyethylene sound insulation (e.g. THERMACOMPACT TF™) acc. to cl. 1 of the ETA - in flexible walls and rigid walls acc. to cl.2.1 of the ETA

Pipe dim (m		Insulation	Intumescent inlay			Fire resistance
Outer diameter	Wall thickness	thickness (mm)	ArmaProtect EFC1	ArmaProtect EFC2	Nr. of layers	classification
≤ 50	2,0	≤ 4	Х	Х	2	EI 120-U/C E 120-U/C
≤ 75	2,6	≤ 4	Х	Х	3	EI 90-U/C E 120-U/C
≤ 75	2,6	≤ 4	Х	Χ	4	EI 120-U/C E 120-U/C
≤ 110	3,6	≤ 4	Х	Χ	4	EI 90-U/C E 120-U/C
≤ 110	3,6	≤ 4	Х	X	5	EI 120-U/C E 120-U/C
≤ 125	4,2	≤ 4	Х	Х	6	EI 120-U/C E 120-U/C
≤ 160	5,2	≤ 4	Х	Χ	8	EI 120-U/C E 120-U/C
≤ 50	2,0	≤ 4		Х	2	EI 120-U/U E 120-U/U
≤ 75	2,6	≤ 4		Χ	3	EI 120-U/U E 120-U/U
≤ 110	3,6	≤ 4		Х	4	EI 120-U/U E 120-U/U
≤ 125	4,2	≤ 4		Х	5	EI 120-U/U E 120-U/U
≤ 160	5,2	≤ 4		Х	6	EI 120-U/U E 120-U/U

Plastic pipes POLO-KAL NG acc. to cl. 2.1 of the ETA, insulated with Polyethylene sound insulation (e.g. THERMACOMPACT TF™) acc. to cl. 1 of the ETA - in flexible walls and rigid walls acc. to cl. 2.1 of the ETA

CI. 2.1 Of the ETA						
Pipe dim (m	ensions m)	Insulation	Intumescent inlay			Fire resistance
Outer diameter	Wall thickness	thickness (mm)	ArmaProtect EFC1	ArmaProtect EFC2	Nr. of layers	classification
≤ 50	2,0	≤ 4	X	X	2	EI 120-U/C E 120-U/C
≤ 75	2,6	≤ 4	Х	Х	3	EI 90-U/C E 120-U/C
≤ 110	3,4	≤ 4	Х	Х	4	EI 90-U/C E 120-U/C
≤ 110	3,4	≤ 4	Х	Х	5	EI 120-U/C E 120-U/C
≤125	3,9	≤ 4	Х	Х	5	EI 120-U/C E 120-U/C
≤ 160	4,9	≤ 4	Х	Х	6	EI 120-U/C E 120-U/C
≤ 50	2,0	≤ 4		Х	2	EI 120-U/U E 120-U/U
≤ 75	2,6	≤ 4		Х	3	EI 120-U/U E 120-U/U
≤110	3,4	≤ 4		Х	4	EI 120-U/U E 120-U/U
≤ 125	3,9	≤ 4		Х	5	EI 120-U/U E 120-U/U
≤ 160	4,9	≤ 4		Х	6	EI 120-U/U E 120-U/U

Annex D-7

Plastic pipes RAUPIANO PLUS acc. to cl. 2.1 of the ETA, insulated with Polyethylene sound insulation (e.g. THERMACOMPACT TF™) acc. to cl. 1 of the ETA- in flexible walls and rigid walls acc. to cl.2.1 of the ETA

Pipe dimensions (mm)		Insulation	•			Fire resistance
Outer diameter	Wall thickness	thickness (mm)	ArmaProtect EFC1	ArmaProtect EFC2	Nr. of layers	classification
≤ 50	1,8	≤ 4	Х	X	2	EI 120-U/C E 120-U/C
≤ 75	1,9	≤ 4	Х	X	3	EI 120-U/C E 120-U/C
≤ 110	2,7	≤ 4	Х	Х	4	EI 120-U/C E 120-U/C
≤ 125	3,1	≤ 4	Х	X	5	EI 120-U/C E 120-U/C
≤ 160	3,6	≤ 4	X	X	6	EI 120-U/C E 120-U/C
≤ 50	1,8	≤ 4		X	2	EI 120-U/U E 120-U/U
≤ 75	1,9	≤ 4		Х	3	EI 120-U/U E 120-U/U
≤ 110	2,7	≤ 4		Х	4	EI 120-U/U E 120-U/U

Plastic pipes Triplus® acc. to cl. 2.1 of the ETA, insulated with Polyethylene sound insulation (e.g. THERMACOMPACT TF™) acc. to cl. 1 of the ETA – in flexible walls and rigid walls acc. to cl. 2.1 of the ETA

(mm)		Insulation thickness	Intumescent inlay			Fire resistance
Outer diameter	Wall thickness	(mm)	ArmaProtect EFC1	ArmaProtect EFC2	Nr. of layers	classification
≤ 40	1,8	≤ 4	Х	X	2	EI 120-U/C E 120-U/C
≤ 75	2,5	≤ 4	Х	Х	3	EI 120-U/C E 120-U/C
≤ 90	3,1	≤ 4	Х	X	4	EI 120-U/C E 120-U/C
≤ 110	3,4	≤ 4	Х	Х	5	EI 120-U/C E 120-U/C
≤ 125	3,9	≤ 4	Х	X	6	EI 120-U/C E 120-U/C
≤ 160	4,9	≤ 4	Х	Х	8	EI 120-U/C E 120-U/C

Multiple penetration of maximum three plastic pipes acc. to cl. 2.1 of the ETA made from PVC-U, PE-HD or PP through one concerted pipe collar ArmaProtect EFC1 / EFC2 (clearance between pipes maximum 15 mm; linear arrangement, no clusters), non-insulated - in flexible walls and rigid walls acc. to cl. 2.1 of the ETA

Pipe dimensions (mm)		Insulation	Intumescent inlay			Fire resistance
Outer diameter of each pipe	Wall thickness	thickness (mm)	ArmaProtect EFC1	ArmaProtect EFC2	Nr. of layers	classification
≤ 75	1,8 to 8,4		Х	Х	4	EI 120-U/C E 120-U/C

Metal pipes (copper pipes, steel pipes, stainless steel pipes) acc. to cl. 2.1 of the ETA, insulated with AF/ArmaFlex (length 500 mm - on both sides of the separating element, local-sustained LS or continued-sustained CS) - in flexible walls and rigid walls acc. to cl. 2.1 of the ETA - the intumescent inlay has tobe installed on both sides flushed within the separating element (without Metal Strap)

Pipe dimensions (mm)		Insulation thickness	Intume	scent inlay	Fire	
Outer diameter	Wall thickness	(mm)	ArmaProtect EFC1	ArmaProtect EFC2	Nr. of layers	resistance classification
≤ 28	1,0 to14,2	6,0 to 35,0	Х	Х	2	EI 120-C/U E 120-C/U
≤ 54	1,5 to14,2	9,0 to 35,0	Х	Х	2	EI 60-C/U E 120-C/U
≤ 54	1,5 to 14,2	35,0	Х	X	2	EI 120-C/U E 120-C/U

Metal pipes (copper pipes, steel pipes, stainless steel pipes) acc. to cl. 2.1 of the ETA, insulated with AF/ArmaFlex (length ≥ 500 mm - on both sides of the separating element, local-sustained LS or continued-sustained CS) and an additional layer of AF/ArmaFlex (length 300 mm, thickness ≥ 9,0 mm -on both sides of the separating element, local-interrupted LI) - in flexible walls and rigid walls acc. to cl. 2.1 of the ETA - the intumescent inlay has to be installed on both sides flushed within the separating element (without Metal Strap)

•	Pipe dimensions (mm)		Intumescent inlay		Fire resistance		
Outer diameter	Wall thickness	thickness (mm)	ArmaProtect EFC1	ArmaProtect EFC2	Nr. of lavers	classification	
≤. 54	1,5 to 14,2	9,0 to 35,0	Х	Х	2	EI 90-C/U E 120-C/U	

Annex D-9

Annex E Resistance to fire classification

PVC-U pipes acc. to cl. 2.1 of the ETA, non-insulated - in rigid floors acc. to cl. 2.1 of the ETA									
Pipe dimensions (mm)		Insulation	Intume	scent inlay		Fire resistance			
Outer diameter	Wall thickness	thickness (mm)	ArmaProtect EFC1	ArmaProtect EFC2	Nr. of layers	classification			
≤ 50	1,8 to 5,6		Х	Х	2	EI 240-U/C E 240-U/C			
50 to ≤ 75	1,8 to 8,4		Х	Х	3	EI 240-U/C E 240-U/C			
75 to ≤ 110	1,8 to 12,3		Х	Х	4	EI 240-U/C E 240-U/C			
>110 to ≤ 125	2,2 to 12,1		Х	Х	5	EI 120-U/C E 120-U/C			
125 to ≤ 160	3,2 to 11,9		Х	Х	6	EI 120-U/C E 120-U/C			

PVC-U	PVC-U pipes acc. to cl. 2.1 of the ETA, non-insulated, installed in an angle between 90° and 45° - in rigid floors acc. to cl. 2.1 of the ETA									
•	Pipe dimensions (mm)		Intumes	scent inlay		Fire resistance				
Outer diameter	Wall thickness	thickness (mm)	ArmaProtect EFC1	ArmaProtect EFC2	Nr. of layers	classification				
≤ 50	1,8		X	Х	2	EI 120-U/C E 120-U/C				
75 to ≤ 110	12,3		Х	Х	4	EI 120-U/C E 120-U/C				
>110 to ≤ 125	12,1		Х	Х	5	EI 120-U/C E 120-U/C				
125 to ≤ 160	11,9		X	Х	6	EI 120-U/C E 120-U/C				
125 to ≤ 160	3,2		Х	Х	8	EI 120-U/C E 120-U/C				

PE-HD pip	es acc. to cl. 2	.1 of the ETA, no	n-insulated - in	rigid floors ac	c. to cl. 2.1	of the ETA
Pipe dimensions (mm)		Insulation thickness	Intumes	cent inlay		Fire resistance
Outer diameter	Wall thickness	(mm)	ArmaProtect EFC1	ArmaProtect EFC2	Nr. of layers	classification
≤ 50	1,8 to 4,6		Х	Х	2	EI 240-U/C E 240-U/C
> 50 to ≤ 75	1,8 to 8,4		X	Х	3	EI 240-U/C E 240-U/C
> 75 to ≤ 110	> 2,7 to 10,0		Х	Х	4	EI 180-U/C E 240-U/C
> 110 to ≤ 160	> 4,0 to 14,6		X	Х	6	EI 120-U/C E 240-U/C

PE-HD pipes acc. to cl. 2.1 of the ETA, non-insulated, installed in an angle between 90° and 45° -in rigid floors acc. to cl. 2.1 of the ETA									
Pipe dimensions (mm)				scent inlay		Fire resistance			
Outer diameter	Wall thickness	thickness (mm)	ArmaProtect EFC1	ArmaProtect EFC2	Nr. of lavers	classification			
≤ 50	4,6		Х	Х	2	EI 120-U/C E 120-U/C			
> 50 to ≤ 110	2,7 to 10,0		Х	Х	4	EI 120-U/C E 120-U/C			

Annex E-1

	PE-HD pipes acc. to cl. 2.1 of the ETA, insulated with Polyethylene sound insulation (e.g. THERMACOMPACT TF™) acc. to cl. 1 of the ETA - in rigid floors acc. to cl. 2.1 of the ETA									
Pipe dimensions (mm)		Insulation	Intume	escent inlay	Fire resistance					
Outer diameter	Wall thickness	thickness (mm)	ArmaProtect EFC1	ArmaProtect EFC2	Nr. of layers	classification				
≤ 50	1,8	≤ 4	Х	Х	2	EI 120-U/C E 120-U/C				
> 50 to ≤ 75	2,2	≤ 4	Х	Х	3	EI 120-U/C E 120-U/C				
> 75 to ≤ 110	2,7 to 10,0	≤ 4	X	X	4	EI 120-U/C E 120-U/C				

PE-HD pipes acc. to cl. 2.1 of the ETA, positioned vertically directly in the corner of the wall (clearance between pipe and wall maximum 10 mm), insulated with Polyethylene sound insulation (e.g. THERMACOMPACT TF™) acc. to cl. 1 of the ETA - in ri id floors acc. to cl. 2.1 of the ETA

Pipe dimensions (mm)		Insulation	Intume	scent inlay	Fire resistance		
Outer diameter	Wall thickness	thickness (mm)	ArmaProtect EFC1	ArmaProtect EFC2	Nr. of layers	classification	
≤ 110	10,0	≤ 4	Х	Х	4	EI 120-U/C E 120-U/C	

PP pipe	s acc. to cl. 2.1	of the ETA, non	-insulated - in r	igid floors acc	to cl. 2.1 c	of the ETA
Pipe dimensions (mm)		Insulation	Intumes	cent inlay		Fire resistance
Outer diameter	Wall thickness	thickness (mm)	ArmaProtect EFC1	ArmaProtect EFC2	Nr. of layers	classification
≤ 50	1,8 to 4,6		Х	X	2	EI 240-U/C E 240-U/C
> 50 to ≤ 75	1,8 to 8,4		Х	Х	3	EI 240-U/C E 240-U/C
> 75 to ≤ 110	> 2,7 to 10,0		Х	Х	4	EI 180-U/C E 180-U/C
> 110 to ≤ 125	> 3,1to11,4		Х	Х	6	EI 120-U/C E 120-U/C
> 125 to ≤ 160	> 4,0 to 14,6		Х	Х	8	EI 120-U/C E 120-U/C

PP pipes	PP pipes acc. to cl. 2.1 of the ETA, non-insulated, installed in an angle between 90° and 45° -in rigid floors acc. to cl. 2.1 of the ETA								
Pipe dim (m	nensions m)	Insulation Intumescent inlay			Fire registence				
Outer diameter	Wall thickness	thickness (mm)	ArmaProtect EFC1	ArmaProtect EFC2	Nr. of layers	Fire resistance classification			
≤ 110	2,7 to 10,0		Х	Х	4	EI 120-U/C E 120-U/C			
> 110 to ≤ 125	3,2 to 12,0		X	Х	6	EI 120-U/C E 120-U/C			
> 125 to ≤ 160	4,0 to 14,6		X	Х	8	EI 120-U/C E 120-U/C			

PP pipes acc. to cl. 2.1 of the ETA, positioned vertically directly in the corner of the wall (clearance between pipe and wall maximum 10 mm), insulated with Polyethylene sound insulation (e.g. THERMACOMPACT TF™) acc. to cl. 1 of the ETA - in rigid floors acc. to cl. 2.1 of the ETA

Pipe dimensions (mm)		Insulation thickness	Intumescent inlay			Fire resistance
Outer diameter	Wall thickness	(mm)	ArmaProtect EFC1	ArmaProtect EFC2	Nr. of layers	classification
≤110	2,7	≤4	Х	Х	4	EI 120-U/C E 120-U/C

Annex E-2

Plas	ılated - in rigid					
•	mensions mm)	Insulation thickness	Intumescent inlay			Fire resistance
Outer diameter	Wall thickness	(mm)	ArmaProtect EFC1	ArmaProtect EFC2	Nr. of layers	classification
≤ 16	2,0		Х	Х	2	EI 120-U/C E 120-U/C
≤ 50	4,0		Х	Х	2	EI 120-U/C E 120-U/C
≤75	5,0		Х	Х	4	EI 120-U/C E 120-U/C

Plastic pipes alpex F50 PROFI and alpex L acc. to cl. 2.1 of the ETA, insulated with SH/ArmaFlex (length ≥ 500 mm - on both sides of the separating element, local-sustained LS or continued- sustained CS) - in rigid floors acc. to cl. 2.1 of the ETA

Pipe dimensions (mm)		Insulation Intumesco		escent inlay		Fire resistance
Outer diameter	Wall thickness	(mm)	ArmaProtect EFC1	ArmaProtect EFC2	Nr. of layers	classification
≤ 16	2,0	9,0	Х	Х	2	EI 120-U/C E 120-U/C
≤ 75	5,0	9,0	Х	X	4	EI 120-U/C E 120-U/C
≤ 75	5,0	> 9,0 to 20,0	Х	Х	5	EI 120-U/C E 120-U/C
≤ 75	5,0	> 20,0 to 30,0	X	X	6	EI 120-U/C E 120-U/C

Plastic pipes alpex F50 PROFI and alpex L acc. to cl. 2.1 of the ETA, insulated with AF/ArmaFlex (length ≥ 500 mm - on both sides of the separating element, local-sustained LS or continued-sustained CS) in rii id floors acc. to cl. 2.1 of the ETA

Pipe dimensions (mm)		Insulation	Intum	escent inlay	Fire resistance	
Outer diameter	Wall thickness	thickness (mm)	ArmaProtect EFC1	ArmaProtect EFC2	Nr. of layers	classification
≤75	5,0	9,5	X	Х	4	EI 120-U/C E 120-U/C

Plastic pipe THERMAC	nd insulation(e.g. ne ETA					
Pipe dim (m	ensions m)	Insulation thickness	Intumescent inlay			Fire resistance
Outer diameter	Wall thickness	(mm)	ArmaProtect EFC1	ArmaProtect EFC2	Nr. of layers	classification
≤ 50	1,8	≤4	X	X	2	EI 120-U/C E 120-U/C
≤75	2,5	≤4	Х	Х	4	EI 90-U/C E 90-U/C
≤110	3,4	≤ 4	Х	Х	5	EI 90-U/C E 90-U/C

Plastic pipes Uponor Unipipe Mehrschichtverbundrohr MLC acc. to cl. 2.1 of the ETA, non-insulated -in ri floors acc. to cl. 2.1 of the ETA							
	nensions nm)	Insulation	Intumescent inlay			Fire resistance	
Outer diameter	Wall thickness	thickness (mm)	ArmaProtect EFC1	ArmaProtect EFC2	Nr. of layers	classification	
≤ 50	4,5		Х	Х	2	EI 120-U/C E 120-U/C	
≤ 75	7,5		Х	Х	3	EI 90-U/C E 90-U/C	
≤ 110	10,0		Х	Х	4	EI 90-U/C E 90-U/C	

Plastic pipes Uponor Unipipe Mehrschichtverbundrohr MLC acc. to cl. 2.1 of the ETA, insulated with SH/ArmaFlex (length ≥ 500 mm - on both sides of the separating element, local-sustained LS or continued-sustained CS) - in rigid floors acc. to cl. 2.1 of the ETA

Pipe dimensions (mm)		Insulation	Intume	scent inlay	Fire resistance	
Outer diameter	Wall thickness	thickness (mm)	ArmaProtect EFC1	ArmaProtect EFC2	Nr. of layers	classification
≤ 50	4,5	10,0	Х	Х	3	EI 120-U/C E 120-U/C
≤ 63	6,0	9,0	Х	Х	4	EI 120-U/C E 120-U/C
≤ 90	8,5	9,0	Х	Х	5	EI 120-U/C E 120-U/C
≤ 110	10,0	> 9,0 to 20,0	Х	Х	6	EI 120-U/C E 120-U/C

Plastic pipes Uponor Unipipe Mehrschichtverbundrohr MLC acc. to cl. 2.1 of the ETA, insulated with AF/ArmaFlex (length ≥ 500 mm - on both sides of the separating element, local-sustained LS or continued-sustained CS) - in rigid floors acc. to cl. 2.1 of the ETA

Pipe dimensions (mm)		Insulation	Intume	scent inlay	Fire registers	
Outer diameter	Wall thickness	thickness (mm)	ArmaProtect EFC1	ArmaProtect EFC2	Nr. of layers	Fire resistance classification
≤ 50	4,5	27,5	Х	Х	4	EI 120-U/C E 120-U/C
≤ 75	7,5	30,0	Х	Х	5	EI 120-U/C E 120-U/C
≤ 110	10,0	9,5 to 31,0	Х	Х	6	EI 120-U/C E 120-U/C

Plastic pipes Wavin SiTech+ acc. to cl. 2.1 of the ETA, insulated with Polyethylene sound insulation (e.g.	Ì
THERMACOMPACT TF™) acc. to cl. 1 of the ETA- in rigid floors acc. to cl. 2.1 of the ETA	

		,	•			
Pipe dimensions (mm)		Insulation thickness	Intumesco	ent inlay		Fire
Outer diameter	Wall thickness	(mm)	ArmaProtect EFC1	ArmaProtect EFC2	Nr. of layers	resistance classification
≤ 50	2,0	≤ 4	Х	Х	2	EI 120-U/C E 120-U/C
≤75	2,6	≤ 4	Х	Х	3	EI 120-U/C E 120-U/C
≤ 110	3,6	≤ 4	Х	Х	4	EI 120-U/C E 120-U/C
≤ 125	4,2	≤ 4	Х	Х	5	EI 60-U/C E 60-U/C
≤ 160	5,3	≤ 4	Х	Х	6	EI 60-U/C E 60-U/C
≤50	2,0	≤ 4		Х	2	EI 120-U/U E 120-U/U
≤75	2,6	≤ 4		Х	3	EI 120-U/U E 120-U/U
≤110	3,6	≤ 4		Х	4	EI 120-U/U E 120-U/U
≤ 125	4,2	≤ 4		Х	5	EI 120-U/U E 120-U/U
≤ 160	5,3	≤ 4		Х	6	EI 120-U/U E 120-U/U

Plastic pipes Wavin SiTech+ acc. to cf. 2.1 of the ETA, positioned vertically directly in the corner of the wall (clearance between pipe and wall maximum 10 mm), insulated with Polyethylene sound insulation (e.g. THERMACOMPACT TF™) acc. to cl. 1 of the ETA - in rigid floors acc. to cf. 2.1 of the ETA

Pipe dimensions (mm)		Insulation	Intumes	scent inlay		Fire resistance
Outer diameter	Wall thickness	thickness (mm)	ArmaProtect EFC1	ArmaProtect EFC2	Nr. of layers	classification
≤110	3,6	≤4	-	Х	5	EI 120-U/U E 120-U/U

Plastic pipes Wavin SiTech+ acc. to cl. 2.1 of the ETA, with bows on the bottom side of the floor and a connection sleeve within the floor, insulated with Polyethylene sound insulation (e.g. THERMACOMPACT TF™) acc. to cl. 1 of the ETA - in rigid floors acc. to cl. 2.1 of the ETA

	Pipe dimensions (mm) Insulation Intumescent inlay		•			Fire resistance
Outer diameter	Wall thickness	(mm)	ArmaProtect EFC1	ArmaProtect EFC2	Nr. of layers	classification
≤ 50	2,0	≤ 4		X	3	EI 120-U/U E 120-U/U
≤75	2,6	≤ 4		Х	4	EI 120-U/U E 120-U/U
≤ 110	3,6	≤ 4		Х	5	EI 120-U/U E 120-U/U

Plastic pipes	Plastic pipes Fusiotherm®Stabiverbundrohr acc. to cl. 2.1 of the ETA, non-insulated - in rigid floors acc. to cl. 2.1 of the ETA									
Pipe	dimensions (mm)	Insulation	Intun	nescent inlay	Fire resistance					
Outer diameter	Wall thickness	thickness (mm)	ArmaProtect EFC1	ArmaProtect EFC2	Nr. of layers	classification				
≤ 16	2,2		Х	Χ	2	EI 120-U/C E 120-U/C				
≤ 50	7,9		Х	Х	2	EI 120-U/C E 120-U/C				
≤ 75	11,8		Х	Х	3	EI 120-U/C E 120-U/C				
≤ 110	17,2		Х	Х	4	EI 120-U/C E 120-U/C				

Plastic pipes Fusiotherm®Stabiverbundrohr acc. to cl. 2.1 of the ETA, insulated with SH/ArmaFlex (length ≥ 500 mm - on both sides of the separating element, local-sustained LS or continued-sustained CS)- in rigid floors acc. to cl. 2.1 of the ETA

Pipe dimensions (mm)		Insulation thickness	Intumescent inlay			Fire resistance	
Outer diameter	Wall thickness	(mm)	ArmaProtect EFC1	ArmaProtect EFC2	Nr. of layers	classification	
≤ 50	6,9	10,0	Х	Х	3	EI 120-U/C E 120-U/C	

Plastic pipes Fusiotherm®Stabiverbundrohr acc. to cl. 2.1 of the ETA, insulated with AF/ArmaFlex (length ≥ 500 mm - on both sides of the separating element, local-sustained LS or continued-sustained CS) - in rigid floors acc. to cl. 2.1 of the ETA

Pipe dimensions (mm)		Insulation thickness	Intumes	scent inlay		Fire resistance
Outer diameter	Wall thickness	(mm)	ArmaProtect EFC1	ArmaProtect EFC2	Nr. of layers	classification
≤ 110	15,2	31,0	Х	Х	6	EI 120-U/C E 120-U/C

Plastic pipes Fusiotherm®SDR 11 acc. to cl. 2.1 of the ETA, non-insulated - in rigid floors acc. to cl. 2.1 of the ETA							
Pipe	Pipe dimensions (mm)		Intumescent inlay			Fire resistance	
Outer diameter	Wall thickness	thickness (mm)	ArmaProtect EFC1	ArmaProtect EFC2	Nr. of layers	classification	
≤ 315	28,6		Х	Х	20	EI 120-U/C E 120-U/C	

Plastic pipes Geberit Silent-PP acc. to cl. 2.1 of the ETA, insulated with Polyethylene sound insulation (e.g. THERMACOMPACT TF™) acc. to cl. 1 of the ETA-in rigid floors acc. to cl. 2.1 of the ETA

THERMAC	COMPACT IF IM)	. 2.1 of th	.1 of the ETA			
Pipe	dimensions (mm)	Insulation thickness	Intumescent inlay		Fire resistance	
Outer diameter	Wall thickness	(mm)	ArmaProtect EFC1	ArmaProtect EFC2	Nr. of layers	classification
≤ 50	2,0	≤ 4	Х	Х	2	EI 120-U/C E 120-U/C
≤ 75	2,6	≤ 4	Х	Х	3	EI 120-U/C E 120-U/C
≤ 110	3,6	≤ 4	Х	Х	4	EI 120-U/C E 120-U/C
≤ 50	2,0	≤ 4		Х	2	EI 120-U/U E 120-U/U
≤ 75	2,6	≤ 4		Х	3	EI 120-U/U E 120-U/U
≤ 110	3,6	≤ 4		Х	4	EI 120-U/U E 120-U/U
≤ 125	4,2	≤ 4		Х	5	EI 120-U/U E 120-U/U
≤ 160	5,2	≤ 4		Х	6	EI 120-U/U E 120-U/U

Plastic pipes Geberit Silent-PP acc. to cl. 2.1 of the ETA, positioned vertically directly in the corner of the wall (clearance between pipe and wall maximum 10 mm), insulated with Polyethylene sound insulation (e.g. THERMACOMPACT TF™) acc. to cl. 1 of the ETA - in rigid floors acc. to cl.2.1 of the ETA

Pipe dimensions(mm)		Insulation thickness	Intumescent inlay			Fire resistance
Outer diameter	Wall thickness	(mm)	ArmaProtect EFC1	ArmaProtect EFC2	Nr. of layers	classification
≤110	3,6	≤ 4		Х	5	EI 120-U/U E 120-U/U

Plastic pipes Geberit Silent-PP acc. to cl. 2.1 of the ETA, with bows on the bottom side of the floor and a connection sleeve within the floor, insulated with Polyethylene sound insulation (e.g. THERMACOMPACT TF™) acc. to cl. 1 of the ETA - in rigid floors acc. to cl. 2.1 of the ETA

•	mensions nm)	Insulation thickness	Intumescent inlay		Fire resistance	
Outer diameter	Wall thickness	(mm)	ArmaProtect EFC1	ArmaProtect EFC2	Nr. of layers	classification
≤ 50	2,0	≤ 4		Х	3	EI 120-U/U E 120-U/U
≤ 75	2,6	≤ 4		Х	4	EI 120-U/U E 120-U/U
≤ 110	3,6	≤ 4		Х	5	EI 120-U/U E 120-U/U

Plastic pipes POLO-KAL NG acc. to cl. 2.1 of the ETA, insulated with Polyethylene sound insulation (e.g. THERMACOMPACT TF™) acc. to cl. 1 of the ETA - in rigid floors acc. to cl. 2.1 of the ETA Pipe dimensions Intumescent inlay Insulation Fire resistance (mm) thickness ArmaProtect ArmaProtect classification Wall Nr. of Outer (mm) diameter thickness EFC1 EFC2 layers EI 90-U/C ≤ 4 Χ Χ 2 ≤ 50 2,0 E 120-U/C EI 90-U/C ≤ 4 Χ Χ 3 2,6 ≤ 75 E 120-U/C EI 120-U/C ≤ 4 Χ Χ 4 3,4 ≤ 110 E 120-U/C EI 120-U/U 2 ≤ 4 Χ 2,0 ≤ 50 E 120-U/U EI 120-U/U 2,6 ≤ 4 Χ 3 ≤ 75 E 120-U/U EI 120-U/U Χ 4 ≤ 110 3,4 E 120-U/U EI 120-U/U ≤4 Χ 5 ≤ 125 3,9 E 120-U/U EI 120-U/U 6 ≤ 160 4.9 ≤4 Χ E 120-U/U

Plastic pipes POLO-KAL NG acc. to cl. 2.1 of the ETA, positioned vertically directly in the corner of the wall (clearance between pipe and wall maximum 10 mm), insulated with Polyethylene sound insulation(e.g. THERMACOMPACT TF™) acc. to cl. 1 of the ETA- in rigid floors acc. to cl. 2.1 of the ETA

		,				
Pipe dimensions (mm)		Insulation thickness	Intumeso	cent inlay	Eiro registance	
Outer diameter	Wall thickness	(mm)	ArmaProtect EFC1	ArmaProtect EFC2	Nr. of layers	Fire resistance classification
≤ 110	3,4	≤ 4		Χ	5	EI 120-U/U E 120-U/U

Plastic pipes POLO-KAL NG acc. to cl. 2.1 of the ETA, with bows on the bottom side of the floor and a connection sleeve within the floor, insulated with Polyethylene sound insulation (e.g. THERMACOMPACT TF™) acc. to cl. 1 of the ETA- in rigid floors acc. to cl. 2.1 of the ETA

Pipe dimensions (mm)		Insulation	Intumescent inlay			Fire resistance
Outer diameter	Wall thickness	thickness (mm)	ArmaProtect EFC1	ArmaProtect EFC2	Nr. of layers	classification
≤ 50	2,0	≤ 4		Х	3	EI 120-U/U E 120-U/U
≤ 75	2,6	≤ 4		Х	4	EI 120-U/U E 120-U/U
≤ 110	3,4	≤ 4		Х	5	EI 120-U/U E 120-U/U

Plastic pipes RAUPIANO PLUS acc. to cl. 2.1 of the ETA, insulated with Polyethylene sound insulation (e.g. THERMACOMPACT TF™) acc. to cl. 1 of the ETA- in rigid floors acc. to cl. 2.1 of the ETA

THERMA	JOHN AOT II	the ETA III I gla hoors deet to di. 2.1 of the ETA				
	nensions nm)	Insulation				Fire resistance
Outer diameter	Wall thickness	thickness (mm)	ArmaProtect EFC1	ArmaProtect EFC2	Nr. of layers	classification
≤ 50	1,8	≤ 4		Χ	2	EI 120-U/U E 120-U/U
≤ 75	1,9	≤ 4		Х	3	EI 120-U/UE 120-U/U
≤ 110	2,7	≤ 4		Х	4	EI 120-U/UE 120-U/U
≤ 125	3,1	≤ 4		Х	5	EI 120-U/UE 120-U/U
≤ 160	3,6	≤ 4		Х	6	EI 120-U/UE 120-U/U

Plastic pipes RAUPIANO PLUS acc. to cl. 2.1 of the ETA, positioned vertically directly in the corner of the wall (clearance between pipe and wall maximum 10 mm), insulated with Polyethylene sound insulation (e.g. THERMACOMPACT TF™) acc. to cl. 1 of the ETA- in rigid floors acc. to cl. 2.1 of the ETA

Pipe dimensions (mm)		Insulation thickness	Intumescent inlay			Fire resistance
Outer diameter	Wall thickness	(mm)	ArmaProtect EFC1	ArmaProtect EFC2	Nr. of layers	classification
≤ 110	2,7	≤ 4		Х	5	EI 120-U/U E 120-U/U

Plastic pipes RAUPIANO PLUS acc. to cl. 2.1 of the ETA, with bows on the bottom side of the floor and a connection sleeve within the floor, insulated with Polyethylene sound insulation (e.g. THERMACOMPACT TF™) acc. to cl. 1 of the ETA - in rigid floors acc. to cl. 2.1 of the ETA

Pipe dimensions (mm)		Insulation	Intumescent inlay			Fire resistance
Outer diameter	Wall thickness	thickness (mm)	ArmaProtect EFC1	ArmaProtect EFC2	Nr. of layers	classification
≤ 50	2,0	≤ 4		Х	3	EI 120-U/U E 120-U/U
≤ 75	2,6	≤ 4		Х	4	EI 120-U/U E 120-U/U
≤ 110	2,7	≤ 4		Х	5	EI 120-U/U E 120-U/U

Multiple penetration of maximum three plastic pipes acc. to cl. 2.1 of the ETA made from PVC-U, PE-HD or PP through one concerted pipe collar ArmaProtect EFC1 / EFC2 (clearance between pipes maximum 15 mm; linear arrangement, no clusters), non-insulated - in rigid floors acc. to cl. 2.1 of the ETA

Pip dimensions (mm)		Insulation	Intumescent inlay			Fire resistance
Outer diameter of each pipe	Wall thickness	(mm)	Nr. of layers	classification		
≤. 75	1,8 to 8,4		Х	X	4	EI 120-U/C E 120-U/C

Metal pipes (copper pipes, steel pipes, stainless steel pipes) acc. to cl. 2.1 of the ETA, insulated with AF/ArmaFlex (length ≥ 500 mm - on both sides of the separating element, local-sustained LS or continued-sustained CS) - in rigid floors acc. to cl. 2.1 of the ETA - the intumescent inlays which haveto be arranged one behind the other have to be installed at the bottom side flushed within the Separating element (without Metal Strap)

Pipe dimensions (mm)		Insulation thickness	Intumescent inlay			Fire verifies
Outer diameter	Wall thickness	(mm)	ArmaProtect EFC1	ArmaProtect EFC2	Nr. of layers	Fire resistance classification
≤ 28	1,0 to 14,2	6,0	Х	Х	2	EI 120-C/U E 120-C/U
≤ 28	1,0 to 14,2	6,0 to < 20,0	Х	Х	3	EI 120-C/U E 120-C/U
≤ 28	1,0 to 14,2	> 20,0 to 35,0	Х	Х	4	EI 120-C/U E 120-C/U

Metal pipes (copper pipes, steel pipes, stainless steel pipes) acc. to cl. 2.1 of the ETA, insulated with AF/ArmaFlex (length 500 mm - on both sides of the separating element, continued-sustained CS) - inrigid floors acc. to cl. 2.1 of the ETA - the intumescent inlays which have to be arranged one behind the other have to be installed at the bottom side flushed within the separating element (without Metal Strap)

Pipe dimensions (mm)		Insulation thickness	Intumescent inlay			Fire resistance
Outer diameter	Wall thickness	(mm)	ArmaProtect EFC1	ArmaProtect EFC2	Nr. of layers	classification
≤ 54	1,5 to 14,2	9,0	Х	Х	2	EI 120-C/U E 120-C/U
≤ 54	1,5 to 14,2	> 9,0 to 22,0	Х	Х	3	EI120-C/U E 120-C/U
≤ 54	1,5 to 14,2	> 22,0 to 35,0	Х	Х	4	EI 120-C/U E 120-C/U
≤ 89	2,0 to 14,2	13,0	Х	Х	2	EI 120-C/U E 120-C/U
≤ 89	2,5 to 14,2	13,0	Х	Х	2	EI 120-C/U E 120-C/U

Metal pipes (only steel pipes and stainless steel pipes) acc. to cl. 2.1 of the ETA, insulated with AF/ArmaFlex (length 500 mm - on both sides of the separating element, local-sustained LS or continued-sustained CS) - in rigid floors acc. to cl. 2.1 of the ETA - the intumescent inlays which have to be arranged one behind the other have to be installed at the bottom side flushed within the separating element (without Metal Strap)

Pipe dimensions (mm)		Insulation thickness	Intumescent inlay			Fire resistance
Outer diameter	Wall thickness	(mm)	ArmaProtect EFC1	ArmaProtect EFC2	Nr. of layers	classification
≤ 108	2,0 to 14,2	13,0 to 30,0	X	Х	2	EI 120-C/U E 120-C/U

Metal pipes (only steel pipes and stainless steel pipes) acc. to cl. 2.1 of the ETA, insulated with AF/ArmaFlex (length ≥500 mm - on both sides of the separating element, local-sustained LS or continued-sustained CS) - in rigid floors acc. to cl. 2.1 of the ETA - the pipe collar ArmaProtect EFC1 / EFC2 has to be installed at the bottom side of the separating element

Pipe dimensions (mm)		Insulation thickness	Intumescent inlay		Fire resistance	
Outer diameter	Wall thickness	(mm)	ArmaProtect EFC1	ArmaProtect EFC2	Nr. of layers	classification
≤ 108	2,0 to 14,2	13,0 to 30,0	Х	Х	2	EI 120-C/U E 120-C/U

Annex E-10